

Ordinary Council Meeting 24 June 2023

AGENDA

NOTICE OF MEETING

Dear Elected Member,

The next Ordinary Meeting of the Shire of Meekatharra will be held on Saturday 24 June 2023 in the Council Chambers, Main Street Meekatharra, commencing at 9:30am.

Kelvin Matthews

Chief Executive Officer

19 June 2023

TABLE OF CONTENTS

1.	DEC	CLARATION OF OPENING/ANNOUNCEMENT OF VISITORS	4
	1.1	DECLARATION OF OPENING	4
	1.2	DISCLAIMER READING	4
2.	REC	CORD OF ATTENDANCE/APOLOGIES/APPROVED LEAVE OR ABSENCE.	4
3.	RES	PONSE TO PREVIOUS PUBLIC QUESTIONS TAKEN ON NOTICE	4
4.	PUB	LIC QUESTION TIME	4
5.	APP	LICATION FOR LEAVE OF ABSENCE	4
6.	PET	ITIONS/DEPUTATIONS/PRESENTATIONS/SUBMISSIONS	5
7.	CON	FIRMATION OF MINUTES OF PREVIOUS MEETINGS	5
	7.1	ORDINARY COUNCIL MEETING HELD 20 MAY 2022	5
	7.2	HEALTH BUILDING AND TOWN PLANNING MEETING HELD 20 MAY	
		2023	5
8.		NOUNCEMENTS BY THE PRESIDING PERSON WITHOUT DISCUSSION	
9.	REP	ORTS OF COMMITTEES AND OFFICERS	
	9.1	OFFICERS MONTHLY REPORTS	-
		9.1.1 WORKS & SERVICES MANAGER'S REPORT – MAY 2023	6
		9.1.2 YOUTH AND RECREATION SERVICES REPORT – MAY 2023	
		9.1.3 AIRPORT MANAGER'S REPORT – MAY 2023	
		9.1.4 RANGERS REPORT – MAY 2023	
		9.1.5 STATUS REPORTS	
	9.2	FINANCE	-
		9.2.1 MONTHLY FINANCIAL REPORT PERIOD ENDED MAY 2023	
		9.2.2 OUTSTANDING DEBTORS	
		9.2.3 LIST OF ACCOUNTS ENDED 31 MAY 2023	
	9.3	ADMINISTRATION	54
		9.3.1 APPLICATIONS FOR MINING TENEMENT, EXPLORATION,	
		PROSPECTING AND MISCELLANEOUS LICENCES - VARIOUS	
	9.4	COMMUNITY DEVELOPMENT	
	9.5	HEALTH BUILDING AND TOWN PLANNING	
	9.6	WORKS AND SERVICE	
10.		ΓΙΟΝS OF WHICH PREVIOUS NOTICE HAS BEEN GIVEN	
11.		V BUSINESS OF AN URGENT NATURE – INTRODUCED BY RESOLUTION	
		THE MEETING	68
12.		CTED MEMBERS MOTIONS OF WHICH PREVIOUS NOTICE HAS BEEN	
		EN	
13.		VFIDENTIAL ITEMS	
		REVISED ORGANISATIONAL STRUCTURE	
		AWARD OF RFT 2022/23-6 LIONS PARK DEVELOPMENT TENDER	
14.	CLC	SURE OF MEETING	70

1. DECLARATION OF OPENING/ANNOUNCEMENT OF VISITORS

1.1 DECLARATION OF OPENING

1.2 DISCLAIMER READING

No responsibility whatsoever is implied or accepted by the Shire of Meekatharra for any act, omission or statement or intimation occurring during this Meeting.

It is strongly advised that persons do not act on what is heard at this Meeting and should only rely on written confirmation of council's decision, which will be provided within fourteen (14) days of this Meeting.

	yem teen (17) uuys ey ma riceinig.
2.	RECORD OF ATTENDANCE/APOLOGIES/APPROVED LEAVE OR ABSENCE Members
	Staff
	<u>Apologies</u>
	Approved Leave of Absence Nil
	<u>Observers</u>
3.	RESPONSE TO PREVIOUS PUBLIC QUESTIONS TAKEN ON NOTICE
4.	PUBLIC QUESTION TIME
5.	APPLICATION FOR LEAVE OF ABSENCE
	Moved: Seconded:
	That Crbe granted Leave of Absence for the 22 July 2023 Ordinary Council Meeting.

6. PETITIONS/DEPUTATIONS/PRESENTATIONS/SUBMISSIONS

7. CONFIRMATION OF MINUTES OF PREVIOUS MEETINGS

7.1 ORDINARY COUNCIL MEETING HELD 20 MAY 2022

Council	Recommendation /	Resolution:

Moved: Seconded:

That the minutes from the Ordinary Council Meeting held Saturday 20 May 2023 be confirmed.

CARRIED / LOST

7.2 HEALTH BUILDING AND TOWN PLANNING MEETING HELD 20 MAY 2023

Council Recommendation / Resolution:

Moved:

Seconded:

That the minutes from the Health Building and Town Planning Meeting held 20 May 2023 be received.

CARRIED / LOST

8. ANNOUNCEMENTS BY THE PRESIDING PERSON WITHOUT DISCUSSION

9. REPORTS OF COMMITTEES AND OFFICERS

9.1 OFFICERS MONTHLY REPORTS

9.1.1 WORKS & SERVICES MANAGER'S REPORT – MAY 2023

Shire Construction Crew

• Road construction works on Landor-Meekatharra Rd at Moorarie Homestead are due for sealing starting on 19/6.

Rural Roads Supervisor

- Road Inspections.
- Regional Road Group works supervision on Ashburton Downs-Meekatharra Rd.
- Inspections after rain and safety signs put out/taken in.
- Sign replacement checks.
- Grid replacement and cleanout checks.
- Checking on mine (Ashburton Downs) road maintenance works.

Maintenance Grading Program

- Contract Grader
 - o Murchison Road, Mt Clere Road, Sylvania Rd including repairs.
- Shire Grader
 - o Ashburton Downs-Meekatharra Road, Woodlands Road, Mt Augustus Road, Mingah Springs Road, Three Rivers Road including repairs.

Flood Damage

• Pick ups completed and waiting for costing report.

Contractor Works

• MTF Services - Regional Road Group funded works on Ashburton Downs-Meekatharra Rd have concluded.

Budget and Progress Update

• Draft Works & Services 2023/24 budget presented to Works Group meeting for discussion and amendments.

Town Crew Maintenance-for the Monthly Report

- Rubbish pickups
- General town maintenance.
- Graves prepared for funerals.
- Tip push ups.
- Sweeping around town area.
- Weed spraying in laneways and around town.
- Assisting with Shire Office maintenance and projects.

Plant, Vehicles and Machinery – Maintenance and Repairs

- P517 Water Cart General maintenance/service.
- P521 Mack Granite General maintenance/service.
- P522 Mack Granite General maintenance/service.
- P452 Nissan UD Prime Mover General maintenance/service.
- P480 Mack Superliner General maintenance/service.
- P498, P499, P501 Side Tippers and Dolly General maintenance/service.
- P531 Ford Ranger Ute General maintenance/service.
- P607 Water Cart General maintenance/service.

Project & Maintenance Officers Update

Staff Housing General

- 1/8 Regan street renovation complete and staff member moved in.
- 4/8 Regan street renovation has begun for new staff member.
- New front and side fence replacement.
- New furniture flatpack erected and moved into property.
- Full Exterior house clean and fence and security screen door repair.

Electrical.

- Power tipping out the meter. Found to be aircon unit u/s and requiring replacement.
- Youth Centre power board relocating into safer position.
- Light switches required replacement and exhaust fan install into new kitchen.

Works Requests

- Youth Centre front door latch requiring removing and replacement.
- Lloyds Plaza Café front door mechanism requires repairing.
- CRC front door becoming sticky, repair and test.
- Kidzone door locks and water fountain requiring minor maintenance.
- Youth Focus prepare front wall for Mural painting.
- New BBQ concrete pad poured at Pool.

Plumbing

- New toilet/cistern replacement along with taps and laundry tub.
- Back flow testing x2.
- Water Corp reported high water usage at Picture Gardens. Leaking toilet cistern replace and fixed.

Officers Recommendation / Council Resolution:

Moved:

Seconded:

That the Works and Services Manager's report for May 2023 be received.

9.1.2 YOUTH AND RECREATION SERVICES REPORT – MAY 2023

Activity	G	irls	s Boys		Activity	No. of	Average	
Activity	6-12	12-18	6-12	12-18	Total	Sessions	Attendance	
Drop in at the YC	22	8	14	12	56	4	14	
Movie Night	20	9	13	12	54	3	18	
Arts & Craft	18	8	7	5	38	2	19	
Football Training/SMF	22	13	39	22	96	4	24	
13+ Basketball/ Training		16		20	36	2	18	
Music	15	6	18	9	48	3	16	
Indoor Sports	12	10	20	18	60	2	30	
Kidzone 5-10 yrs					237	23	10	

May as always was a good month for us at Youth Services.

Football is going strong after a few rounds with the Marlu football league. Training with the Stephen Michael foundation is going awesome! Wesley has been implementing some new training drills that have seen our kids skills sky rocket and it has shown on the footy field.

We finally had the chance to host a carnival on our home oval and everyone in attendance had a great day. A massive helping hand from Larra and our casual workers with prepping and cooking the food for the day made the trip worthwhile for our travelling teams and we look forward to having them back.

Music has been coming along nicely with Mr Adrian, he's been getting a steady group of kids to his weekly music lessons. With the kids learning how to hold a drum beat to basic cords on the guitars but most importantly how to care and look after our equipment appropriately.

With the cold weather coming in on the back end of the month movie nights are a becoming a big hit again. With May in the rear view we look forward to June and embracing and adjusting our program to the cold weather!

Officers Recommendation / Council Resolution:

Moved: Seconded:

That the Youth Sport and Recreation Services Officer's report for May 2023 be received.

9.1.3 AIRPORT MANAGER'S REPORT – MAY 2023

Aircraft Movements and Statistics

Aircraft movements for General Aviation, Charter, RPT & RFDS were on par with May 2022. Total JetA1 fuel sales for May 2023 were lower than May 2022. AVGAS sales for April 2023 were slightly higher than April 2022 with the sales of AVGAS drums to pastoralists commencing in preparation for mustering season.

The figures below reflect the differences between April 2022 and April 2023.

	May 2022	May 2023	Variance
General Aircraft Landed	115	115	0%
RFDS Landed	58	60	+3%
Avgas	10,723	11,150	+4%
Jet A1	43,106	38,144	-11%
Total Fuel Sold	53,829	49,294	-8%

	YTD 2021	YTD 2022	Variance
General Aircraft Landed	454	467	+3%
RFDS Landed	278	283	+2%
Avgas	42,652	35,359	-17%
Jet A1	151,115	158,728	+5%
Total Fuel Sold	193,807	194,087	0%

Aerodrome Works:

Aerodrome works for the month include:

- General maintenance and upkeep of facilities and equipment.
- Lawns / gardens and terminal plants upkeep.
- Ongoing weed spraying and chipping occurring airside along runway strips to keep weed growth to a minimum and restrict grass height.
- Replacement of Low Intensity Runway Lighting (LIRL) lenses due to yellowing from UV radiation over 6 years.
- Replacement and recalibration of Precision Approach Pathway Indicator (PAPI) lenses due to deterioration of lenses with age on Runway 27.

Aerodrome Maintenance Requiring Completion:

- Runway surface & Runway End Stopping Area (RESA) Bitumen fog spray, expected to be completed late 2023 (Oct to Dec)
- Gravel Runway re-sheeting surface.
- Minor scouring to runway strips due to severe rain event early April 2023.

Aerodrome Security:

Nil security incidents.

Safety Management System:

Nil.

Budget items completed:

Purchase of new flail slasher attachment for airport John Deere Tractor.

Airport Emergency:

Nil emergencies to report.

Bird/Animal Activity:

Bird & Animal activity around the Meekatharra aerodrome has remained a low risk.

General:

CASA approval of the aerodrome manual review is currently pending notification.

Planning has commenced for planned aerodrome pavement works to commence November 2023 to January 2024.

Mike Cuthbertson Airport Manager 01/06/2023

Officers Recommendation / Council Resolution:

Moved:

Seconded:

That the Airport Manager's report for May 2023 be received.

9.1.4 RANGERS REPORT – MAY 2023

Prepared by P Smith, Canine Control

Date June 2023

8 – 9 May 2023

Complaints Received:

No complaints have been received.

Animals Trapped:

Trapping cages were set at various locations around town including the industrial area and behind the town hall and shire office and monitored during the evenings. Four feral cats were caught.

Animals Destroyed:

Four feral cats were destroyed.

Further Patrols:

Patrols were conducted of Peace Gorge, Town Oval, Rubbish Tip, Railway Dam, recreational facilities and surrounding areas. Patrols were conducted at the Hot Rod track, airport, cemetery, and racetrack, around the school, school oval and around town. Patrols and security checks were conducted around town at various times. No animals were seen wandering.

Officers Recommendation / Council Resolution:

Moved: Seconded:

That the Ranger's Report for May 2023 be received.

9.1.5 **STATUS REPORTS**

Council Decisions – Status Report Note: This report lists only those Council decisions which require a specific, non-repetitive action.

Meeting Date	Item No	Title and Resolution Summary	Responsibility	Action	Status
15.07.06	9.3.6	Meekatharra Heritage and Canyon Trails Project	CEO/ CONS	Not proceeding with Canyon Trail until approvals are presented to Council Advise Agencies that provided grants	Complete
				about halt and ask if funds can be transferred to other sections of project.	Complete
				Take steps to secure tenure over historic sites connected to Meeka Heritage Trails Project Determine status of all reserves, vesting orders and roads within the shire.	In Progress
16.07.16	9.4.5	Old Power Station	CDSM/CEO	Contamination report received and being assessed	In Progress
21.11.20	9.3.1	Murchison Regional Vermin Council Ongoing Contributions	CEO	Letter to MRVC 25/11/20 Emailed Lawyer 30/11/20 New Deed to MRVC 1012/20 MRVC Returned & signed deed 11/01/21 Awaiting advice from Dept of Local Govt	Complete Complete Complete Complete In Progress

27.06.20	9.5.3	Mission Australia Short Term	CDO/CDSM	Lease finalised and executed	Complete
		Accommodation Proposal			
17.10.20	9.6.1	Gabanintha – Nannine Road –	CEO	Emailed MSP Engineering Pty Ltd	In Progress
		Heavy Haulage		20/10/2020	
				☐ Formalise Agreement	
				☐ Bond Received	
20.03.21	10.2	Heavy Haulage – Meekatharra –	CEO	Emailed Monument Murchison Pty Ltd	In Progress
		Sandstone Road and Gabinantha-		23/03/2021	
		Nannine Road			
18.09.21	9.4.1	Extension to Boundaries of	CDSM	Progressing	In Progress
		Reserve 45111			
16.07.22	11.1	Excision of Land from Reserve	CDSM	CDSM sent letters to Horizon Power and	In Progress
		15815 for Power Generation		DPLH advising of Council decision.	
				Horizon Power to lodge required forms	
19/11/22	9.3.4	Review of Shire of Meekatharra	CEO	Commenced review	In progress
		2019 Policy Manual			
19/11/22	9.3.7	Local Planning Scheme No.4 and	CDSM	Sent Scheme and Strategy to DPLH on	In Progress
		Local Planning Strategy		07/12/22. Workshop with planning	
				consultant held 08/12/22.	
				DPLH assessing documents.	
19/11/22	13.1	VIVA Energy Australia Airport	CEO		
		Lease Request		Lease finalised and executed	Complete
16/12/22	9.3.2	Town Sports Oval Shared Use	CDSM	Advised Dept Education 20/12/22 of	In Progress
		Agreement		Council decision. Pending Dept signing	
				agreement.	
21/01/23	9.3.1	Extraordinary Election –	CEO	Process commenced	
		Postal/In Person Election		advertised enrolment	Complete
				WA EC confirmed election carried over	
				until October 2023	
21/01/23	9.4.1	Childcare Investigation Proposal	CDSM	Supplying CELA with required	In Progress
				information	

18/02/23	9.4.1	Town Planning – TP23-001 - Demolition of Lot 184 Darlot Street (Old Convent)	CDSM	Applicant advised of Council decision 18/02/2023 Demolition permit to be issued once	In Progress
		Street (Old Convent)		tenant has supplied required documents	
18/03/23	13.1	RFT 2022/23 Swimming Pool Repairs and Upgrade Tender	CDSM	Advised tenderers 22/03/2023 Works scheduled for June-September	In Progress
18/03/23	13.2	Meekatharra Aquatic Centre Management Contract	CDSM	Tender advertised	In Progress
22/04/23	9.2.4	2023/24 – Setting of the Annual Rate in the Dollar	DCEO	Application made to the Department	In Progress
22/04/23	9.3.3	RFT 2022/23-7 Staff Housing Tender	CEO	To be readvertised.	In Progress
22/04/23	9.4.1	RFT 2022/23-6 Lions Park Development Tender	CDSM	Advertised Tender	In Progress
22/04/23	11.1	RFT 2022/23-5 Meekatharra Aquatic Centre Management Contract	CDSM	Advised tenderer of outcome, contract being drafted	In Progress
22/04/23	13.2	Meeka Goes Green – Lease Extension Request	CEO	Lease being finalised	In progress
20/05/23	9.2.4	Annual Review of the Schedule of Fees & Charges	DCEO	Review completed to be adopted as part of Budget 23/24	Complete
20/05/23	9.3.1	Council Meeting Dates for 2023/2024	CEO	Advertised	Complete
20/05/23	9.3.2	Applications for Mining Tenement Exploration, Prospecting and Miscellaneous Licences – Various	CEO	Letters sent	Complete
20/05/23	9.3.3	WA Local Government Association 2023 Convention	CEO	Registration and accommodation booked	Complete
20/05/23	9.3.4	Meekatharra Airport Tender – Reseal Runway, Taxiway and Aprons	CEO	Tender documentation being developed	In progress

20/05/23	9.3.5	Review of Council 2023	CEO	Published	Complete
		Delegation Register			
20/05/23	9.3.6	Establishment of Terms and	DCEO	Adopted by Council	Complete
		Conditions – Audit Committee			
20/05/23	11.1	Hastings Technology Metals Ltd	CEO	Road user agreement being developed	In progress
		 Use of the Landor Meekatharra 			
		Road Network			
20/05/23	11.2	Donation Request – Markus	CEO	Payment processed	Complete
		Simpson			
20/05/23	13.1	Royal Flying Doctor Service	CEO	Lease extension executed	Complete
		Meekatharra Airport – Lease			
		Extension Request			
20/05/23	13.2	Request for Bitumen Sealing	CEO	Tender awarded works commenced	Complete
		Landor Meekatharra Rd, E-Quote		during 2023	
		VP353670			

Council Decisions – Status Report

Note: This report lists only those Council decisions which require a specific, non-repetitive action.

Officers Recommendation / Council Resolution:

Moved: Seconded:

That the Status Report be received.

9.2 FINANCE

9.2.1 MONTHLY FINANCIAL REPORT PERIOD ENDED MAY 2023

File Ref:

Date of Report: 14 June 2023

Disclosure of Interest: Nil

Author: Peter Dittrich

Deputy Chief Executive Officer Signature of Author

Senior Officer: Kelvin Matthews

Chief Executive Officer Signature Senior Officer

Summary:

Monthly Financial Report

Background:

Financial Activity Statement Report – s.6.4

- (1A) In this regulation committed assets means revenue unspent but set aside under the annual budget for a specific purpose.
- (1) A local government is to prepare each month a statement of financial activity reporting on the revenue and expenditure, as set out in the annual budget under regulation 22(1)(d), for that month in the following detail
 - (a) annual budget estimates, taking into account any expenditure incurred for an additional purpose under section 6.8(1)(b) or (c); and
 - (b) budget estimates to the end of the month to which the statement relates; and
 - (c) actual amounts of expenditure, revenue and income to the end of the month to which the statement relates; and
 - (d) material variances between the comparable amounts referred to in paragraphs (b) and (c); and
 - (e) the net current assets at the end of the month to which the statement relates.
- (2) Each statement of financial activity is to be accompanied by documents containing—
 - (a) an explanation of the composition of the net current assets of the month to which the statement relates, less committed assets and restricted assets; and
 - (b) an explanation of each of the material variances referred to in sub-regulation (1)(d); and
 - (c) such other supporting information as is considered relevant by the local government.
- (3) The information in a statement of financial activity may be shown
 - (a) according to nature and type classification; or
 - (b) by program; or
 - (c) by business unit.
- (4) A statement of financial activity, and the accompanying documents referred to in subregulation (2), are to be —
 - (a) presented at an ordinary meeting of the council within 2 months after the end of the month to which the statement relates; and
 - (b) recorded in the minutes of the meeting at which it is presented.

(5) Each financial year, a local government is to adopt a percentage or value, calculated in accordance with the AAS, to be used in statements of financial activity for reporting material variances.

[Regulation 34 inserted in Gazette 31 Mar 2005 p. 1049-50; amended in Gazette 20 Jun 2008 p. 2724.]
[35.Deleted in Gazette 31 Mar 2005 p. 1050.]

Comment:

A monthly financial report is to be presented to Council at the next ordinary meeting following the end of the reporting period.

At the time the report was prepared, the bank reconciliation had not been completed. There is no material effect on the statements.

Consultation:

Megan Shirt – Local Government Consultant

Statutory Environment:

Local Government Act 1995 Section 6.4 Financial Report Financial Management Regulations 34

Policy Implications:

Nil

Financial Implications:

Nii

Strategic Implications:

Nil

Voting Requirements:

Simple Majority

Officers Recommendation / Council Resolution:

Moved:

Seconded:

That the financial report for the period ending May 2023 be received.

MONTHLY FINANCIAL REPORT

For the Period Ended 31 May 2023

LOCAL GOVERNMENT ACT 1995 LOCAL GOVERNMENT (FINANCIAL MANAGEMENT) REGULATIONS 1996

TABLE OF CONTENTS

*Statement of Financial Activity By Nature or Type

Statement of Financial Activity by Program

Statement of Budget Amendments

*Note 1 Explanation of Material Variances

*Note 2 Net Current Funding Position

Note 3 Cash and Investments

Note 4 Budget Amendments

Note 5 Receivables

Note 6 Cash Backed Reserves

Note 7 Grants

Note 8a Capital Expenditure

Note 8b Capital Expenditure - Road Infrastructure Detail

Note 9 Capital Disposals

Report Purpose

This report is prepared to meet the requirements of *Local Government (Financial Management)* Regulations 1996, Regulation 34.

Statement of Financial Activity

Is presented on page 2 and 3 and shows a surplus as at 31 May 2023 of \$6,126,850.

Note: The Statements and accompanying notes are prepared based on all transactions recorded at the time of preparation.

^{*} Indicates Statutory Report

SHIRE OF MEEKATHARRA STATEMENT OF FINANCIAL ACTIVITY (By Nature or Type) For the Period Ended 31 May 2023

	Note	Original Annual Budget	Amended Annual Budget	Amended YTD Budget (a)	YTD Actual (b)	Var. \$ (b)-(a)	Var. % (b)-(a)/(a)	Var.
Operating Revenues		\$		\$	\$	\$	%	
Rates		5,514,433	5,642,483	5,650,627	5,697,848	47,221	0.84%	
Operating Grants, Subsidies and Contriibutions	7	1,627,187	1,767,187	1,694,158	2,138,071	443,913	26.20%	A
Fees and Charges		1,299,492	1,299,492	1,200,434	1,473,593	273,159	22.76%	A
Interest Earnings		132,803	122,803	68,775	185,952	117,177	170.38%	A
Other Revenue Profit on Disposal of Assets	9	349,713 203,607	349,713 177,389	240,623 176,630	330,025 234,752	89,402 58,122	37.15% 32.91%	A
Total Operating Revenue	9	9,127,235	9,359,067	9,031,247	10,060,242	1,028,995	32.91%	•
Operating Expense		3)127,1233	3,333,007	3,002,217	10,000,212	2,020,333		
Employee Costs		(2,482,045)	(2,660,045)	(2,385,009)	(2,264,477)	120,532	5.05%	
Materials and Contracts		(4,295,804)	(4,691,452)	(4,203,426)	(3,784,935)	418,491	9.96%	
Utility Charges		(356,377)	(366,377)	(335,455)	(364,927)	(29,472)	(8.79%)	
Depreciation on Non-Current Assets		(7,532,730)	(7,532,730)	(6,903,633)	(5,755,472)	1,148,161	16.63%	•
Interest Expenses		(7,332,730)			0	0	10.0370	_
Insurance Expenses		(227,158)	(227,158)	(227,149)	(234,394)	(7,245)	(3.19%)	
Other Expenditure		(283,523)	(398,523)	(217,113)	(208,958)	8,155	3.76%	
·	9		(183,963)			(1,715)		
Loss on Disposal of Assets	9	(87,670)		(182,800)	(184,515)		(0.94%)	
Total Operating Expenditure		(15,265,307)	(16,060,248)	(14,454,585)	(12,797,678)	1,656,907		
Non-Operating Revenues								
Non-Operating Grants & Contributions	7	3,601,214	3,701,069	3,560,764	4,728,416	1,167,652	32.79%	A
Less Unspent Grants rec'd in current year	7	0	0	0	(1,807,388)	(1,807,388)		_
Net Non-Operating Grants	,	3,601,214	3,701,069	3,560,764	2,921,028	(639,736)		
Net Non-Operating Grants		3,001,214	3,701,003	3,300,704	2,321,020	(033,730)		
Total Comprehensive Income		- 2,536,858	- 3,000,112	- 1,862,574	183,592	2,046,166		
Funding Balance Adjustments								
Add back Depreciation		7,532,730	7,532,730	6,903,633	5,755,472	(1,148,161)	(16.63%)	▼
Adjust (Profit)/Loss on Asset Disposal	9	(115,937)	6,574	6,170	(50,238)	(56,408)	(914.22%)	▼
Adjust Provisions		0	0	0	(8,177)	(8,177)		
Net Cash from Operations		4,879,935	4,539,192	5,047,229	5,880,650	833,421		
Proceeds from Disposal of Assets	9	684,500	1,227,425	1,227,425	1,174,727	(52,698)	4.29%	
Total Capital Revenues		684,500	1,227,425	1,227,425	1,174,727	(52,698)		
Non-Operating Expenses								
Land and Buildings	8	(2,185,082)	(2,204,580)	(859,735)	(758,233)	101,502	11.81%	A
Furniture and Equipment	8	(79,500)	(79,500)	(69,500)	(23,331)	46,169	66.43%	A
Plant and Equipment	8	(3,696,963)	(4,157,463)	(529,553)	(2,980,209)	(2,450,656)	(462.78%)	•
Infrastructure - Roads Infrastructure - Footpaths	8 8	(8,663,094)	(8,564,444) (200,000)	(7,145,061)	(5,446,093)	1,698,968 0	23.78%	A
Infrastructure - Pootpaths Infrastructure - Airports	8	(200,000) (1,208,000)	(1,208,000)	(110,000)	(110,619)	(619)	(0.56%)	
Infrastructure - Other	8	(1,448,703)	(1,548,253)	(564,050)	(233,590)	330,460	58.59%	A
Total Capital Expenditure		(17,481,342)		(9,277,899)	(9,552,075)	(274,176)		
Net Cash from Capital Activities		(16,796,842)	(16,734,815)	(8,050,474)	(8,377,348)	(326,874)		
Financing								
Transfer to Reserves	6	(300,488)	(300,488)	0	0	0		
Transfer from Reserves	6	3,872,563	3,872,563	0	o	0		
Net Cash from Financing Activities		3,572,075	3,572,075	0	0	0		
Net Operations, Capital and Financing		(8,344,832)	(8,623,548)	(3,003,245)	(2,496,698)	506,547	16.87%	
Opening Funding Surplus(Deficit)	2	8,344,832	8,623,548	8,623,548	8,623,548	О	0.00%	
Closing Funding Surplus(Deficit)	2	0	0	5,620,303	6,126,850	506,547		

Indicates a variance between Year to Date (YTD) Budget and YTD Actual data as per the adopted materiality threshold. Refer to Note 2 for an explanation of the reasons for the variance.

This statement is to be read in conjunction with the accompanying Financial Statements and notes.

SHIRE OF MEEKATHARRA STATEMENT OF FINANCIAL ACTIVITY (Statutory Reporting Program) For the Period Ended 31 May 2023

			Amended YTD	YTD	Var. \$	Var. %	
	Note	Amended Annual Budget	Budget (a)	Actual (b)	(b)-(a)	(b)-(a)/(a)	Var.
Operating Revenues	11010	\$	\$	\$	\$	%	
* Includes Non- Operating Grants							
General Purpose Funding - Rates		5,642,483	5,650,627	5,697,848	47,221	0.84%	
General Purpose Funding - Other		1,270,907	1,213,918	1,700,234	486,316	40.06%	A
Law, Order and Public Safety Health		19,970	16,531	17,492	961	5.81%	
Education and Welfare		106,104 161,110	105,593 148,381	100,789 132,022	(4,804) (16,359)	(4.55%) (11.02%)	•
Housing		29,500	27,227	170,892	143,665	527.66%	•
Community Amenities		144,426	135,467	118,718	(16,749)	(12.36%)	-
Recreation and Culture		203,195	122,980	98,790	(24,190)	(19.67%)	▼
Transport		5,186,582	4,958,474	6,558,865	1,600,389	32.28%	A
Economic Services		171,120	126,555	38,198	(88,357)	(69.82%)	•
Other Property and Services		124,659	86,178	154,623	68,445	79.42%	A
Total Operating Revenue		13,060,136	12,592,011	14,788,658	2,196,645		
Operating Expense							
Governance		(752,905)	(681,097)	(623,498)	57,599	8.46%	
General Purpose Funding		(343,176)	(202,837)	(245,464)	(42,627)	(21.02%)	•
Law, Order and Public Safety		(203,936)	(187,695)	(154,729)	32,966	17.56%	A
Health		(252,473)	(205,286)	(182,407)	22,879	11.15%	A
Education and Welfare		(870,423)	(798,132)	(894,170)	(96,038)	(12.03%)	•
Housing		(29,500)	(31,347)	(155,037)	(123,690)	(394.58%)	▼
Community Amenities		(677,681)	(576,252)	(588,869)	(12,617)	(2.19%)	
Recreation and Culture		(1,752,149)	(1,587,423)	(1,477,365)	110,058	6.93%	
Transport		(9,870,239)	(9,051,401)	(7,747,937)	1,303,464	14.40%	•
Economic Services		(608,382)	(564,078)	(495,486)	68,592	12.16%	•
Other Property and Services		(699,384)	(569,037)	(232,714)	336,323	59.10%	_
Total Operating Expenditure		(16,060,248)	(14,454,585)	(12,797,678)	1,656,907	33.10%	
rotal operating Expenditure		(10,000)210)	(21,151,565)	(12):31)010)	1,050,507		
Funding Balance Adjustments							
Add back Depreciation		7,532,730	6,903,633	5,755,472	(1,148,161)	(16.63%)	▼
Adjust (Profit)/Loss on Asset Disposal	9	6,574	6,170	(50,238)	(56,408)	(914.22%)	▼
Adjust Provisions		0	0	(8,177)	(8,177)		
Less Unspent Grants rec'd in current year	7	0	0	(1,807,388)	(1,807,388)		
Net Cash from Operations		4,539,192	5,047,229	5,880,650	833,421		
Non Operating Povenues							
Non-Operating Revenues Proceeds from Disposal of Assets	9	1,227,425	1,227,425	1,174,727	(52,698)	4.29%	
Total Capital Revenues	,	1,227,425	1,227,425	1,174,727	(52,698)	4.29%	
Non-Operating Expenses		1,227,423	1,227,423	1,117,121	(32,038)		
Land and Buildings	8	(2,204,580)	(859,735)	(758,233)	101,502	11.81%	A
Furniture and Equipment	8	(79,500)	(69,500)	(23,331)	46,169	66.43%	A
Plant and Equipment	8	(4,157,463)	(529,553)	(2,980,209)	(2,450,656)	(462.78%)	▼
Infrastructure - Roads	8b	(8,564,444)	(7,145,061)	(5,446,093)	1,698,968	23.78%	A
Infrastructure - Footpaths	8	(200,000)	0	0	0		
Infrastructure - Airports	8	(1,208,000)	(110,000)	(110,619)	(619)	(0.56%)	
Infrastructure - Other	8	(1,548,253)	(564,050)	(233,590)	330,460	58.59%	A
Total Capital Expenditure		(17,962,240)	(9,277,899)	(9,552,075)	(274,176)		
Net Cash from Capital Activities		(16 724 045)	(9 DED 474)	(9 277 240)	(221 470)		
ivet Cash Holli Capital Activities		(16,734,815)	(8,050,474)	(8,377,348)	(221,478)		
Transfer to Reserves	6	(300,488)	0	0	0		
Transfer from Reserves	6	3,872,563	0	0	0		
Net Cash from Financing Activities		3,572,075	0	0	0		
-							
Net Operations, Capital and Financing		(8,623,548)	(3,003,245)	(2,496,698)	506,547	16.87%	A
Opening Funding Surplus(Deficit)	2	8,623,548	8,623,548	8,623,548	0	0.00%	
Closing Funding Surplus(Deficit)	2	0	5,620,303	6,126,850	506,547		
crosing running surprus(Dentity		U	3,020,303	0,120,630	500,547		

Indicates a variance between Year to Date (YTD) Budget and YTD Actual data as per the adopted materiality threshold. Refer to Note 1 for an explanation of the reasons for the variance.

 $This \ statement \ is \ to \ be \ read \ in \ conjunction \ with \ the \ accompanying \ Financial \ Statements \ and \ notes.$

SHIRE OF MEEKATHARRA STATEMENT OF BUDGET AMENDMENTS (Statutory Reporting Program) For the Period Ended 31 May 2023

		Adams of Durdons		Amondod VTD
		Adopted Budget Amendments		Amended YTD Budget
	Adopted Budget	(Note 4)	Amended Annual Budget	(a)
Operating Revenues	\$	\$	\$	\$
Governance General Purpose Funding - Rates	80 5,514,433	0 128.050	80 5,642,483	5,650,627
General Purpose Funding - Nates General Purpose Funding - Other	1,140,907	130,000	1,270,907	1,213,918
Law, Order and Public Safety	19,970	0	19,970	16,531
Health	106,104	0	106,104	105,593
Education and Welfare	161,110	0	161,110	148,381
Housing	29,500	0	29,500	27,227
Community Amenities	144,426	0	144,426	135,467
Recreation and Culture Transport	203,195 5,112,945	0 73,637	203,195 5,186,582	122,980 4,958,474
Economic Services	171,120	73,037	171,120	126,555
Other Property and Services	124,659	0	124,659	86,178
Total Operating Revenue	12,728,449	331,687	13,060,136	12,592,011
Operating Expense				
Governance	(737,905)	(15,000)	(752,905)	(681,097)
General Purpose Funding	(233,176)	(110,000)	(343,176)	(202,837)
Law, Order and Public Safety	(203,936)	0	(203,936)	(187,695)
Health	(252,473)	0	(252,473)	(205,286)
Education and Welfare	(829,423)	(41,000)	(870,423)	(798,132)
Housing	(29,500)	0	(29,500)	(31,347)
Community Amenities	(677,681)	0	(677,681)	(576,252)
Recreation and Culture	(1,730,694)	(21,455)	(1,752,149)	(1,587,423)
Transport	(9,596,068)	(274,171)	(9,870,239)	(9,051,401)
Economic Services	(608,382)	0	(608,382)	(564,078)
Other Property and Services	(366,069)	(333,315)	(699,384)	(569,037)
Total Operating Expenditure	(15,265,307)	(794,941)	(16,060,248)	(14,454,585)
For the Balance Advisors				
Funding Balance Adjustments				
Add back Depreciation	7,532,730	0	7,532,730	6,903,633
Adjust (Profit)/Loss on Asset Disposal	(115,937)	122,511	6,574	6,170
Adjust Provisions and Accruals Net Cash from Operations	0 4,879,935	(340,743)	0 4,539,192	5,047,229
Net cash from operations	4,673,333	(340,743)	4,333,132	3,047,223
Capital Revenues				
Proceeds from Disposal of Assets	684,500	542,925	1,227,425	1,227,425
Total Capital Revenues	684,500	542,925	1,227,425	1,227,425
Capital Expenses				
Land and Buildings	(2,185,082)	(19,498)	(2,204,580)	(859,735)
Furniture and Equipment Plant and Equipment	(79,500) (3,696,963)	0 (460,500)	(79,500) (4,157,463)	(69,500) (529,553)
Infrastructure - Roads	(8,663,094)	98,650	(8,564,444)	(7,145,061)
Infrastructure - Footpaths	(200,000)	0	(200,000)	0
Infrastructure - Airports	(1,208,000)	0	(1,208,000)	(110,000)
Infrastructure - Other	(1,448,703)	(99,550)	(1,548,253)	(564,050)
Total Capital Expenditure	(17,481,342)	(480,898)	(17,962,240)	(9,277,899)
Net Cash from Capital Activities	(16,796,842)	62,027	(16,734,815)	(8,050,474)
Net cash nom capital Activities	(10,750,042)	02,027	(10,734,013)	(8,030,474)
Financing				
Transfer to Reserves	(300,488)	0	(300,488)	0
Transfer from Reserves	3,872,563	0	3,872,563	0
Net Cash from Financing Activities	3,572,075	0	3,572,075	0
Net Operations, Capital and Financing	(8,344,832)	(278,716)	(8,623,548)	(3,003,245)
Overland South County (S. C. V.)				
Opening Funding Surplus(Deficit)	8,344,832	278,716	8,623,548	8,623,548
Closing Funding Surplus(Deficit)	0	0	0	5,620,303

Indicates a variance between Year to Date (YTD) Budget and YTD Actual data as per the adopted materiality threshold.

SHIRE OF MEEKATHARRA STATEMENT OF FINANCIAL ACTIVITY (By Program) For the Period Ended 31 May 2023

Note 1: EXPLANATION OF MATERIAL VARIANCES

BY Reporting Program	Var. \$	Var. %	Var.	Timing/ Permanent	Explanation of Variance
Operating Revenues	\$	%			
Rates	47,221	0.84%			Under variance reporting threshold.
Operating Grants, Subsidies and Contributions	443,913	26.20%	•	Permanent	Financial Assistance Grants Final payments has been made resulting in an additional fund of \$377K. The Shire has also received unbudgeted funds from CSRFF of \$30K and an additional \$28K in MRD Road direct grants.
Fees and Charges	273,159	22.76%	A	Timing	Higher than budget YTD Airport Fees (landing fees and fuel sales) of \$227k and timing adjustment on the posting of receipts from asset sales of \$110k. These are offset by lower revenue variances of less than \$10k.
Interest Earnings	117,177	170.38%	•	Permanent	Better than budgeted revenue as a result of higher market interest rates on investments.
Other Revenue	89,402	37.15%	•	Timing	School oval revenue is \$45K lower than YTD Budget as a result of a debt reversal this is offset by higher Insurance Income is \$90K.
Profit on Disposal of Assets	58,122	32.91%	•	Permanent	Profit on Sale of Assets is higher than budget. This is a non cash item that has no cash impact on the funding position of the Shire.
Operating Expense					
Employee Costs	120,532	5.05%			Under variance reporting threshold.
Materials and Contracts	418,491	9.96%			Under variance reporting threshold.
Utility Charges	(29,472)	(8.79%)			Under variance reporting threshold.
Depreciation on Non-Current Assets	1,148,161	16.63%	•	Permanent	Lower Roads depreciation than budgeted makes up the bulk of the variance.
Insurance Expenses	(7,245)	(3.19%)			Under variance reporting threshold.
Other Expenditure	8,155	3.76%			Under variance reporting threshold.
Loss on Disposal of Assets	(1,715)	(0.94%)			Under variance reporting threshold.
Funding Balance Adjustments					
Add back Depreciation	(1,148,161)	(16.63%)	•	Permanent	This variance removes the non- cash expense of the depreciation variance above.
Adjust (Profit)/Loss on Asset Disposal	(56,408)	(914.22%)	•	Permanent	Profit on Sale of Assets is higher than budget. This is a non cash item that has no cash impact on the funding position of the Shire.
Capital Revenues					
* Refer Statement to Note 7a - Non- Operating Grants and Contributions	1,167,652	32.79%	A	Permanent	Additional funds received relating to LRCIP, WANDRRA, MRD and Airport works above Budget. This will be offset by higher expenditure.
Proceeds from Disposal of Assets	(52,698)	4.29%			Under variance reporting threshold.
Capital Expenses					
Land and Buildings	101,502	11.81%	A	Timing	Refer to Note 8 for Capital Expenditure detail
Furniture and Equipment	46,169	66.43%	A	Timing	Refer to Note 8 for Capital Expenditure detail
Plant and Equipment	(2,450,656)	(462.78%)	▼	Timing	Refer to Note 8 for Capital Expenditure detail
Infrastructure - Roads	1,698,968	23.78%	A	Timing	Refer to Note 8 for Capital Expenditure detail
Infrastructure - Footpaths	0				Under variance reporting threshold.
Infrastructure - Airports	(619)	(0.56%)			Under variance reporting threshold.
Infrastructure - Other	330,460	58.59%	A	Timing	Refer to Note 8 for Capital Expenditure detail
Opening Funding Surplus(Deficit)	0	0.00%			

Better than Budget

▼ Worse than budget

Note 2: NET CURRENT FUNDING POSITION

Current Assets
Cash Unrestricted
Cash Restricted Reserves
Receivables - Rates and Rubbish

Receivables -Other

Provision for Doubtful debts
Interest / ATO Receivable/Trust

Inventories

Less: Current Liabilities

Payables

Bonds Held

Provisions

Unspent Grants Received this Year

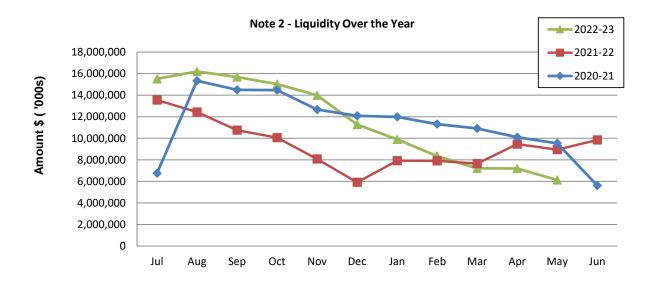
Net Current Assets

Less: Cash Reserves

Plus Provisions

Net Current Funding Position

	Positive=Surplus (Negative=Deficit)						
Note	YTD 31 May 2023	Previous Month	YTD 31 May 2022				
	\$	\$	\$				
3	6,389,542	7,703,903	7,854,428				
3	22,387,224	21,177,399	21,136,920				
5	1,528,216	1,524,729	814,199				
5	261,405	1,078,675	135,437				
	(120,309)	(120,309)	(93,876)				
	68,633	105,760	257,976				
	268,336	268,336	209,625				
	30,783,048	31,738,493	30,314,710				
	(446,942)	(733,105)	(220,103)				
	(14,644)	(13,956)	(9,840)				
	(170,839)	(170,839)	(369,103)				
	(1,807,388)	(1,407,066)	0				
	(2,439,813)	(2,324,966)	(599,046)				
	28,343,234	29,413,527	29,715,664				
6	(<mark>22,387,224)</mark> 170,839	(22,387,224) 170,839	(21,136,920) 369,103				
	6,126,850	7,197,142	8,947,847				



Comments - Net Current Funding Position

Note 3: CASH AND INVESTMENTS

(a)	Cash Deposits
	Municipal Bank Account
	Air BP
	Maxi Account
(b)	Term Deposits
	698577

Interest Rate	Unrestricted \$	Restricted \$	Bonds \$	Balance of Account \$	Institution	Maturity Date
Variable	828,945	0	0	828,945	Westpac	At Call
Variable	51,125	0	0	51,125	Westpac	At Call
Variable	5,975,401	4,983,177	0	10,958,578	Westpac	At Call
4.54%	0	17,404,047	0	17,404,047	Westpac	30-Jun-23
4.5470	· ·	17, 104,047	J	17, 704,047	Westpac	30 3411 23
<u> </u>	6,855,470	22,387,224	0	29,242,694		

Comments/Notes - Investments

Total

- * This note reflects the Actual Bank Balances as per the Shire Bank Statements.
- * Any difference between the amounts shown at this note compared to Note 2 will be due to undeposited funds and unpresented payments.

SHIRE OF MEEKATHARRA Budget Amendments NOTES TO THE STATEMENT OF FINANCIAL ACTIVITY

Note 4: Adopted Budget Amendments to date

GL Account	Increase/ Decrease		Council				Non Cash	Increase in	Decrease in	Amended Budget
Code	to Budget	Description	Resolution	Classification	Adopted Budget	Amended Budget	Adjustment	Available Cash	Available Cash	Running Balance
				Adopted Budget Closing	l		\$	\$	\$	\$
		Adopted Budget		Position	0					0
			2022/23-185	Audited Opening Surplus	8,344,832	8,623,548		278,716		278,716
Revenue			2022/23-183	Addited Opening Surpius	0,544,032	0,023,340		270,710		270,710
								0	0	278,716
4903		Contributions And Other Grants	2022/23-092	Operating Revenue	0	99,550		99,550	0	378,266
0031		Grv Rates	2022/23-185	Operating Revenue	5,566,209	5,554,259		0	(11,950)	366,316
0121		Interim Rates	2022/23-185	Operating Revenue	1,000	141,000		140,000	0	506,316
0151		Interest On Overdue Rates	2022/23-185	Operating Revenue	73,017	63,017		0	(10,000)	496,316
0181		Financial Assistance Grant	2022/23-185	Operating Revenue	614,049	724,049		110,000	0	606,316
0211		Local Road Grant	2022/23-185	Operating Revenue	375,364	405,364		30,000	0	636,316
4691		Mrd Road Project Grant	2022/23-185	Operating Revenue	140,000	140,305		305	0	636,621
5131		Profit On Disposal - Road Plant	2022/23-185	Operating Revenue	202,848	176,630	(26,218)	0		636,621
<u>Expenditure</u>	•									
0231		Doubtful Debt Provision Expense	2022/23-185	Operating Expenditure	(10,000)	(90,000)		0	(80,000)	556,621
0233		Rates Written Off	2022/23-185	Operating Expenditure	(10,000)	(40,000)		0	(30,000)	526,621
0252		Donations Various	2022/23-185	Operating Expenditure	(30,000)	(35,000)		0	(5,000)	521,621
0402		Fringe Benefits Tax	2022/23-185	Operating Expenditure	(59,000)	(71,000)		0	(12,000)	509,621
0422		Office Maintenance	2022/23-185	Operating Expenditure	(57,510)	(97,510)		0	(40,000)	469,621
0432		Advertising	2022/23-185	Operating Expenditure	(11,000)	(21,000)		0	(10,000)	459,621
0622		Audit Fees	2022/23-185	Operating Expenditure	(45,000)	(55,000)		0	(10,000)	449,621
0692		Consulting Fees	2022/23-185	Operating Expenditure	(141,072)	(211,072)		0	(70,000)	379,621
0732		Loss On Asset Disposal - Administration	2022/23-185	Non- Cash Adjustment	(355)	(6,022)	5,667	0	0	379,621
2422		Youth Co-Ordinators - Salaries	2022/23-185	Operating Expenditure	(159,706)	(200,706)		0	(41,000)	338,621
3782		Loss On Asset Disposal - Other Rec & Sport	2022/23-185	Non- Cash Adjustment	0	(21,455)	21,455	0	0	338,621
4750		Road Maintenance Various	2022/23-185	Operating Expenditure	(1,620,000)	(1,520,000)		100,000	0	438,621
4810		Misc Plant (Small Equipment < \$5000 Ex Gst)	2022/23-185	Operating Expenditure	(30,000)	(55,000)		0	(25,000)	413,621
4820		Street Maintenance	2022/23-185	Operating Expenditure	(74,667)	(169,667)		0	(95,000)	318,621
4880		Depot Maintenance	2022/23-185	Operating Expenditure	(110,259)	(295,259)		0	(185,000)	133,621
5132		Loss On Asset Disposal - Road Plant	2022/23-185	Non- Cash Adjustment	(73,447)	(142,618)	69,171	0		133,621
8322		Tyres And Tubes	2022/23-185	Operating Expenditure	(130,000)	(100,648)		29,352	0	162,973
8332		Parts And Repairs	2022/23-185	Operating Expenditure	(290,000)	(535,000)		0	(245,000)	(82,027)
8342		Plant Repairs - Wages	2022/23-185	Operating Expenditure	(95,000)	(75,000)		20,000	0	(62,027)

SHIRE OF MEEKATHARRA Budget Amendments NOTES TO THE STATEMENT OF FINANCIAL ACTIVITY

Note 4: Adopted Budget Amendments to date

	Increase/ Decrease to Budget		Council Resolution	Classification	Adopted Budget	Amended Budget	Non Cash Adjustment	Increase in Available Cash	Decrease in Available Cash	Amended Budget Running Balance
Capital Expen	<u>diture</u>									
2704		Housing - Capital Improvements	2022/23-092	Capital Expenses	(516,000)	(535,498)		0	(19,498)	(81,525)
4200		Road Construction Various	2022/23-185	Capital Expenses	(8,663,094)	(8,564,444)		98,650	0	17,125
4984		Mainstreet Scaping	2022/23-185	Capital Expenses	(95,000)	(194,550)		0	(99,550)	(82,425)
5014		Misc Plant (Small Equipment > \$5000 Ex Gst)	2022/23-185	Capital Expenses	(10,000)	(85,000)		0	(75,000)	(157,425)
5034		Caravans & Equipment	2022/23-185	Capital Expenses	(850,000)	(1,090,000)		0	(240,000)	(397,425)
5084		Various Utilities	2022/23-185	Capital Expenses	(70,000)	(152,000)		0	(82,000)	(479,425)
5144		Works Manager Vehicle	2022/23-185	Capital Expenses	0	(55,000)		0	(55,000)	(534,425)
5374		Airport - Plant Purchases	2022/23-185	Capital Expenses	0	(8,500)		0	(8,500)	(542,925)
										(542,925)
5105		Proceeds On Sale Of Asset - Road Plant	2022/23-185		579,500	1,122,425		542,925	0	(0)
		!	Į.	ļ			70,075	1,449,498	(1,449,498)	

Note 5: RECEIVABLES

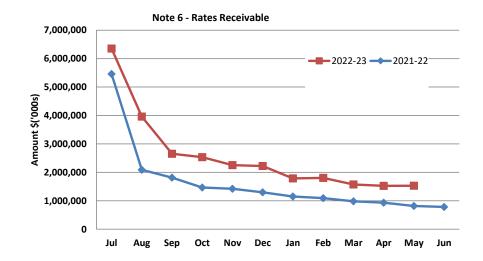
Receivables - Rates and Rubbish Receivable

Opening Arrears Previous Years Levied this year Less Collections to date Equals Current Outstanding

Net Rates and Rubbish Collectable

% Collected

YTD 31 May 2023 \$	30/06/2022 \$
782,244	791,619
5,798,134	4,892,325
(5,052,163)	(4,901,700)
1,528,216	782,244
1,528,216	782,244
76.78%	86.24%



Note 2

Comments/Notes - Receivables Rates

29-Jul-22	Rates were levied on			
2-Sep-22	Full Payment or Instalment 1 due			
9-Nov-22	Instalment 2 due			
12-Jan-23	Instalment 3 due			
18-Mar-23	Instalment 4 due			

Receivables - General

Receivables - Sundry Debtors

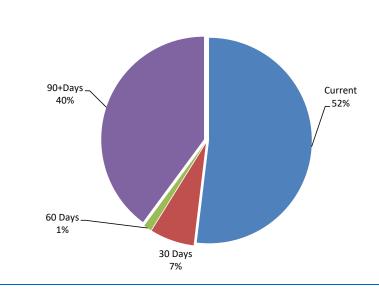
Current	30 Days	60 Days	90+Days
\$	\$	\$	\$
135,707	18,128	3,326	104,244

Total Sundry Debtors Trial Balance

261,405

Amounts shown above include GST (where applicable)

Note 6 - Accounts Receivable (non-rates)



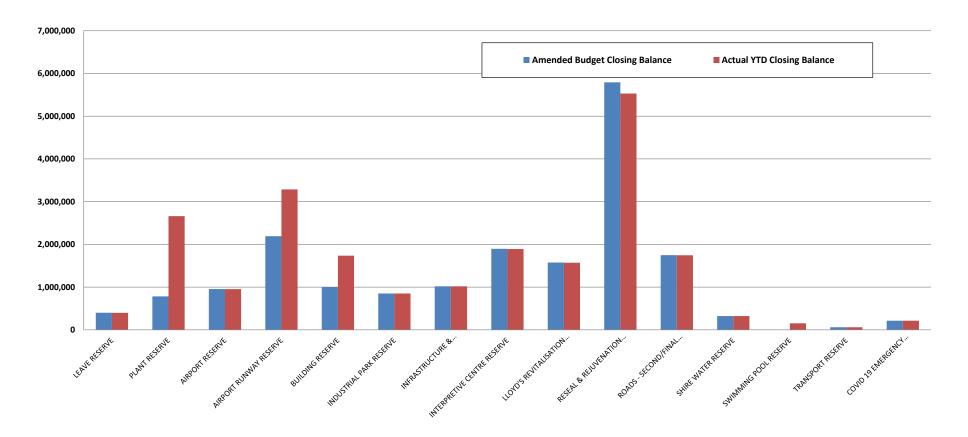
Comments/Notes - Receivables General

Note 6: Cash Backed Reserves

Name	Actual Opening Balance	Original Budget Interest Earned	Actual Interest Earned	Original Budget Transfers In (+)	Actual Transfers In (+)	Original Budget Transfers Out (-)	Actual Transfers Out (-)	Amended Budget Closing Balance	Actual YTD Closing Balance
	\$	\$	\$	\$	\$	\$	\$	\$	\$
LEAVE RESERVE	398,160	963	0	0	0	0	0	399,123	398,160
PLANT RESERVE	2,660,383	6,008	0	0	0	(1,885,007)	0	781,384	2,660,383
AIRPORT RESERVE	953,396	2,153	0	0	0	0	0	955,549	953,396
AIRPORT RUNWAY RESERVE	3,285,102	6,647	0	0	0	(1,100,000)	0	2,191,749	3,285,102
BUILDING RESERVE	1,736,012	3,277	0	0	0	(737,556)	0	1,001,733	1,736,012
INDUSTRIAL PARK RESERVE	849,846	1,919	0	0	0	0	0	851,765	849,846
INFRASTRUCTURE & ECONOMIC DEVELOPMENT RESERVE	1,017,378	1,846	0	0	0	0	0	1,019,224	1,017,378
INTERPRETIVE CENTRE RESERVE	1,891,233	4,271	0	0	0	0	0	1,895,504	1,891,233
LLOYD'S REVITALISATION RESERVE	1,571,704	4,014	0	0	0	0	0	1,575,718	1,571,704
RESEAL & REJUVENATION RESERVE	5,529,218	11,530	0	252,226	0	0	0	5,792,974	5,529,218
ROADS - SECOND/FINAL SEALS RESERVE	1,744,753	3,940	0	0	0	0	0	1,748,693	1,744,753
SHIRE WATER RESERVE	322,648	729	0	0	0	0	0	323,377	322,648
SWIMMING POOL RESERVE	152,184	344	0	0	0	(150,000)	0	2,528	152,184
TRANSPORT RESERVE	61,207	138	0	0	0	0	0	61,345	61,207
COVID 19 EMERGENCY RESPONSE/CASHFLOW SUPPLEMENT RESERVE	214,000	483	0	0	0	0	0	214,483	214,000
	22,387,224	48,262	0	252,226	0	(3,872,563)	0	18,815,149	22,387,224

Note 6: Cash Backed Reserves cont'd

Year To Date Reserve Balance to End of Year Estimate



Note7a: UNTIED GRANTS

	2022-23	Variations	2022-23	Operating	Non- Operating	Recoup	Status
	Original	Additions	Amended			Funds Received	Balance to be
	Budget	(Deletions)	Budget			ranas necesvea	received
	\$	\$	Ĭ	\$	\$	\$	\$
General Purpose Funding							
Financial Assistance Grant	614,049	110,000	724,049	724,049	0	962,765	(238,716)
Local Road Grant	375,364	30,000	405,364	405,364	0	543,584	(138,220)
Reimbursements	0	0	0	0	0	187	(187)
Law, Order and Public Safety							
D.F.E.S. Operating Grant	6,920	0	6,920	6,920	0	11,895	(4,975)
S.E.S. Operating Grant	5,180	0	5,180	5,180	0	2,232	2,949
Education and Welfare							
Misc Youth - Grants Other	10,000	0	10,000	10,000	0	0	10,000
Youth Grant - O.S.H.C. Program	26,168	0	26,168	26,168	0	26,168	0
Youth Services Grant - D.C.P W.A.	85,642	0	85,642	85,642	0	91,652	(6,010)
C.D.O Misc Income	0	0	0	0	0	0	0
Health							
Other Income - Wahpa	100,000	0	100,000	100,000	0	100,000	0
Recreation and Culture							
Csrff Grant	0	0	0	0	0	30,451	(30,451)
Miscellaneous Grants - Rec Off	10,000	0	10,000	10,000	0	0	10,000
Recreation Grants	60,000	0	60,000	60,000	0	10,000	50,000
Transport							
Mrd - Direct Grant	321,376	0	321,376	321,376	0	349,766	(28,390)
Street - Lighting - Operating Grant	6,488	0	6,488	6,488	0	6,870	(383)
Economic Services							
Fundraising Misc Income	6,000	0	6,000	6,000	0	0	6,000
Other Property and Services							
Wage Advance Reimbursements	0	0	0	0	0	2,500	(2,500)
	1,627,187	140,000	1,767,187	1,767,187	0	2,138,071	(370,884)

Note7h: TIFD GRANTS where liability arises when funds are received but not spent to date.

	2022-23	Variations	2022-23			Recoup	Status	Expenditure relati	ng to Grant funds
	Original Budget	Additions (Deletions)	Amended Budget	Operating	Non- Operating	Funds Received	Balance to be received	Amount Spent	Unspent Grant
	\$	\$		\$	\$	\$	\$	\$	\$
Transport									
Local Roads & Community Infrastructure Program	574,130	0	574,130	0	574,130	822,435	(248,305)	522,535	299,900
Building Better Regions Fund Grant	1,431,465	0	1,431,465	0	1,431,465	1,238,846		2,276,277	255,500
Wandrra - Natural Disaster	600,000	0	600,000	0	600,000	1,147,749	(547,749)	374,027	773,722
R2R Grant	785,619	0	785,619	0	785,619	785,619	0	2,015,463	(
Mrd Road Project Grant	140,000	305	140,305	0	140,305	529,222	(388,917)	0	529,222
Contributions And Other Grants	0	99,550	99,550	0	99,550	50,000	49,550	0	50,000
Aerodrome Grant Income	0	0	0	0	0	154,544	(154,544)	0	154,544
Economic Services									
Toilets at Peace Gorge	70,000	0	70,000	0	70,000	0	70,000	0	0
Agenda for Ordinary Counci	Meetsnegiteits	e held%9485\$	aturd a 70249 69.	ne 2023 0	3,701,069	4,728,416	(1,027,347)	5,188,302	1,807,388

NOTES TO THE STATEMENT OF FINANCIAL ACTIVITY For the Period Ended 31 May 2023

Note 8a: CAPITAL EXPENDITURE

			Original Annual		Amended Annual	Amended YTD		Variance	
Assets	GL Account	Job	Budget	Budget Changes	Budget	Budget	YTD Actual	(Under)/Over	Comments
uildings									
unungs									
dmin Building Capital - Planning And Stage 1 Of Office Reconfiguration	1328	AC13	140,000	0	140,000	0	0	0	c/fwd
dmin Building Capital - Replace All Windows With Double Glazed	1328	AC15	60,000	0	60,000	60,000	6,946		complete
dmin Building Capital - Re-Tile Outside Front And Staff Entrance	1328	AC2	56,000	0	56,000	51,326	0	(51,326)	•
dmin Building Capital - Roofing Sheets And Flashing And Relocate Split	1020	, 102	30,000	ŭ	30,000	32,323	· ·	(32)323)	5,
stem Units	1328	AC9	160,000	0	160,000	146,663	0	(146,663)	c/fwd
outh Centre Building - Upgrade	2437	YCC11	4,000	0	4,000	4,000	3,720		complete
eneral House Capital Works	2704	0900	13,000	0	13,000	11,913	0	(11,913)	
t 303 Capital Improvements	2704	0921	0	0	0	0	27,631	27,631	
t 206 Capital Improvements	2704	0922	48,000	0	48,000	44,000	24,341	(19,659)	
t 220 Capital Improvements	2704	0923	58,000	0	58,000	58,000	26,540		
t 87 Capital Improvements	2704	0926	8,000	0	8,000	0	19,014	19,014	
t 408 Hill St - Capital Improvements	2704	0927	48,000	-30,000	18,000	18,000	4,470	(13,530)	
t 255 Capital Improvements	2704	0928	30,000	15,000	45,000	42,500	45,650	3,150	
t 208 Capital Improvements	2704	0929	31,000	0	31,000	28,413	13,801	(14,612)	
t 304 - Capital Improvements	2704	0931	30,000	15,000	45,000	41,250	45,650		complete
t 205 Hill St - Capital Improvements	2704	0932	41,000	-14,000	27,000	27,000	28,746	· ·	complete
t 207 Hill St - Capital Improvements	2704	0933	33,000	-15,000	18,000	0	17,046		complete
port Residence - Capital Improvements	2704	0934	30,000	0	30,000	30,000	27,910	· ·	complete
.6 Regan St - Capital Improvements	2704	0935	8,000	0	8,000	8,000	1,506	(6,494)	
16 Regan St - Capital Improvements	2704	0936	0	0	0	0	2,041	2,041	
16 Regan St - Capital Improvements	2704	0937	0	0	0	0	3,193	3,193	
16 Regan St - Capital Improvements	2704	0938	13,000	0	13,000	13,000	0	,	Com - awaiting invoices
t 204 Hill St - Capital Improvements	2704	0979	30,000	0	30,000	30,000	11,079		complete
t 927 Mccleary St - Capital Improvements	2704	0980	0	0	0	0	6,137	6,137	·
t 294 Hill St - Capital Improvements	2704	0981	35,000	13,000	48,000	48,000	7,482	(40,518)	
t 113 Darlot St - Capital Improvements	2704	0982	35,000	0	35,000	35,000	38,413		c/fwd
t 877 Mccleary St (House No. 69)	2704	0983	25,000	0	25,000	25,000	63,523		complete
Connaughton Street	2704	0984	0	35,498	35,498	32,538	73,286		complete
w Staff Housing	2715		820,000	, 0	820,000	, 0	139,941	139,941	c/fwd
II - Replace Evap With Other Cooling/Heating System & Assoc. Electrical			.,		.,		,-		
orks	3544	HC03	0	0	0	0	67,987	67,987	complete
II - Replace Male Urinal With 2 Individual Waterless Urinals	3544	HC14	9,000	0	9,000	9,000	0	(9,000)	·
al Toilets	3634		0	0	0	0	162	162	
ol - Buildings	3666		22,082	0	22,082	22,082	7,044	(15,038)	c/fwd
r - Picture Gardens - Ugprade Toilets	3997	SR22	90,450	0	90,450	0	0		c/fwd
grade Main Building , Inc Air Con, Hws, Lighting And Circuit Board	3997	SR23	9,550	0	9,550	9,550	0	(9,550)	c/fwd
oor Cricket Centre	4036		100,000	0	100,000	0	0		c/fwd
sonic Lodge - Capital	4171		11,000	0	11,000	11,000	10,031	(969)	complete
pot Capital - Relace Front Doors On Town Gardeners Shed	5044	DC15	3,500	0	3,500	3,500	0	(3,500)	•
pot Capital - Renovation Of Office	5044	DC16	50,000	0	50,000	50,000	32,443		complete
pot Capital - Renovate Ablutions	5044	DC17	0	0	0	0	2,500		complete
port - Paint Store Building	5344	-	3,500	0	3,500	0	_,_0		c/fwd
d Sandbox - Replace Shade Structure	9651	EC05	10,000	0	10,000	o	0		c/fwd
mmunity Resource Centre - Building	9681		120,000	0	120,000	0	0		c/fwd
ildings Total		·	2,185,082	19,498	2,204,580	859,735	758,233		· ·

NOTES TO THE STATEMENT OF FINANCIAL ACTIVITY For the Period Ended 31 May 2023

Note 8a: CAPITAL EXPENDITURE

Procedure A DITICE Region 12.00	Assets	GL Account	Job	Original Annual Budget	Budget Changes	Amended Annual Budget	Amended YTD Budget	YTD Actual	Variance (Under)/Over	Comments
COUNCEL CHANGERS - FUNNTURE AD EQUIPMENT 1244 0 0 0 0 2,000 1,000 0 1,000 0 0 254 1 254 1 1,000 0 0 0 0 0 0 0 0 0 0 0 0 0 0 0 0	Furniture & Office Equin				0 0	ŭ	Ü		. "	
COMPUTER EQUIPMENT 1244 0 0 0 0 0 0 0 251 251 251 4		0254		32 000	0	32 000	32 000	0	(32,000)	c/fwd
ADMIN OPPICE EQUIPMENT 1374 2,000 0 20,000 2,000 2,041 11,1875 K Replace Gas Sow With New 2438 2222 2,000 0 2,000 2,000 2,041 41 Complete 2,000 0 5,000 0 5,000 2,001 41,73 (27) Complete 2,000 2,000 2,000 2,001 41 Complete 2,000 0 5,000 0 5,000 2,001 41 Complete 2,000 0 5,000 0 5,000 0 C. D. Firmfurse And Equipment 2,44 2,000 0 1,000 0 0 C. D. Firmfurse And Equipment 2,44 2,000 0 3,000 0 0 C. D. Firmfurse And Equipment 2,44 2,000 0 3,000 0 0 C. D. Firmfurse And Equipment 2,44 2,000 0 3,000 0 0 Complete 2,000 2,000 0 0 C. D. Firmfurse And Equipment 2,44 2,000 0 3,000 0 Complete 2,000 2,000 0 0 Complete 2,000 0 3,000 0 0 Complete 2,000 0 3,000 0 Complete 2,000 0 0 Complete 2	•				0	0	0	-		c, wa
## - Replace Case Stown With New ## - Water Fountier ## - Water Founti				· ·	0	20,000	20,000			
Scale			K7C01	·	0	·		-		complete
22 Out took setting for Under Verlandsh 2438 2209 1,500 0 1,500 0 0 0 0 0 0 0 0 0	· ·				0		· ·			
24.5				·	0					
Hall - Projector And Screen 3334 1006 6,000 0 6,000 0 1,000 c/hvd - Increase to \$25k 3000 0 3000 0 3,000 0 1,000 c/hvd - Increase to \$25k 3000 0 3,000 0 3,000 0 3,000 0 3,000 c/hvd - Increase to \$25k 3000 0 3,000 0 3,000 0 3,000 c/hvd - Increase to \$25k 3000 0 3,000 0 3,000 0 3,000 0 3,000 c/hvd - Increase to \$25k 3000 0 3,000 0 3,000 0 3,000 0 3,000 0 3,000 0 3,000 0 3,000 0 3,000 0 3,000 0 3,000 0 3,000 0 3,000 0 3,000 0 3,000 0 3,000 0 3,000 0 3,000 0 3,000 0 3,000 0 3,000 0 3,000 0 3,000 0 3,000 0 3,000 0 3,000 0 3,000 0 3,000 0 3,000 0 3,000 3,000 3,000 3,000 3,000 3,000 3,000 3,000 3,000 3,000 3,000 3,000 3,000 3,000 3,000 3,000 3,000 3,000 3,000 3,000 3,000 3,000 3,000 3,000 3,000 3,000 3,000 3,000 3,000 3,000 3,000 3,000 3,000 3,000 3,000 3,000 3,000 3,000 3,000 3,000 3,000 3,000 3,000 3,000 3,000 3,000 3,000 3,000 3,000 3,000 3,000 3,000 3,000 3,000 3,000 3,000 3,000 3,000 3,000 3,000 3,000 3,000 3,000 3,000 3,000 3,000 3,000 3,000 3,000 3,000 3,000 3,000 3,000 3,000 3,000 3,000 3,000 3,000 3,000 3,000 3,000 3,000 3,000 3,000 3,000 3,000 3,000 3,000 3,000 3,000 3,000 3,000 3,000 3,000 3,000 3,000 3,000 3,000 3,000 3,000 3,000 3,000 3,000 3,000 3,000 3,000 3,000 3,000 3,000 3,000 3,000 3,000 3,000 3,000 3,000 3,000 3,000 3,000 3,000 3,000 3,000 3,000 3,000 3,000 3,000 3,000 3,000 3,000 3,000 3,000 3,000 3,000 3,000 3,000 3,000 3,000 3,000 3,000 3,000 3,000 3,000 3,000 3,000 3,000 3,000 3,000 3,000 3,000 3,000 3,000 3,000 3,000 3,000 3,000 3,000 3,000 3,000 3,000 3,000 3,000 3,000 3,000			KZC09	·	0		1,500	ŭ		
Part February Section Part	· ·		11000		0	·	6 000	8,082	· ·	1 -
Paint, Equip. & Vehicle 1224	· ·				0			0		1 5
Plant Equip. & Vehicle 1224	OSF - Picture Gardens - Artificial Turf	3803	SR11	3,000	U	3,000	3,000	Ü	(3,000)	ic/twa
Cade Wehicle	Furniture & Office Equip. Total			79,500	0	79,500	69,500	23,331	(46,169)	
Cade Wehicle	Plant , Equip. & Vehicles		I	1 1		1	I			I
Dece Vehicle 1355 64,000 0 64,000 0 65,479 55,479 complete Mosquito Fogger 2774 8,000 0 8,000 1,000 1,000 1,000 1,000 1,000 1,000 1,000 1,000 1,000 1,000 1,000 1,000 1,000 1,000 1,000 1,000 1,000 1,000 1,000 1,000 1,000 1,000 1,000 1,000 1,000 1,000 1,000 1,000 1,000 1,000 1,000 1,000 1,000 1,000 1,000 1,000 1,000 1,000 1,000 1,000 1,000 1,000 1,000 1,000 1,000 1,000 1,000 1,000 1,000 1,000 1,000 1,000 1,000 1,000 1,000 1,000 1,000 1,000 1,000 1,000 1,000 1,000 1,000 1,000 1,000 1,000 1,000 1,000 1,000 1,000 1,000 1,000 1,000 1,000 1,000 1,000 1,000 1,000 1,000 1,000 1,000 1,000 1,000 1,000 1,000 1,000 1,000 1,000 1,000 1,000 1,000 1,000 1,000 1,000 1,000 1,000 1,000 1,000 1,000 1,000 1,000 1,000 1,000 1,000 1,000 1,000 1,000 1,000 1,000 1,000 1,000 1,000 1,000 1,000 1,000 1,000 1,000 1,000 1,000 1,000 1,000 1,000 1,000 1,000 1,000 1,000 1,000 1,000 1,000 1,000 1,000 1,000 1,000 1,000 1,000 1,000 1,000 1,000 1,000 1,000 1,000 1,000 1,000 1,000 1,000 1,000 1,000 1,000 1,000 1,000 1,000 1,000 1,000 1,000 1,000 1,000 1,000 1,000 1,000 1,000 1,000 1,000 1,000 1,000 1,000 1,000 1,000 1,000 1,000 1,000 1,000 1,000 1,000 1,000 1,000 1,000 1,000 1,000 1,000 1,000 1,000 1,000 1,000 1,000 1,000 1,000 1,000 1,000 1,000 1,000 1,000 1,000 1,000 1,000 1,000 1,000 1,000 1,000 1,000 1,000 1,000 1,000 1,000 1,000 1,000 1,000 1,000 1,000 1,000 1,000 1,000 1,000 1,000 1,000 1,000 1,000 1,000 1,000 1,000 1,000 1,000 1,000 1,000 1,000 1,000 1,000 1,000 1,000 1,000 1,000 1,000 1,000 1,000 1,000 1,000 1,000 1,000 1,000 1,000 1,000 1,000 1,000 1,000 1,000 1,000 1,000 1,000 1,000 1,000 1,000 1,000 1,000 1,000 1,000 1,000 1,000 1,000 1,000 1,000 1,000 1,000 1,000 1,000 1,000 1,000 1,000 1,000 1,000 1,000 1,000 1,000 1,000 1,000 1,000 1,000 1,000 1,000 1,000 1,000 1,000 1,000 1,000 1,000 1,000 1,000 1,000 1,000 1,000 1,000 1,000 1,000 1,000 1,000 1,000 1,000 1,000 1,000 1,000 1,000 1,000 1,000 1,000 1,000 1,000 1,000 1,000 1,000 1,000 1,000 1,000 1,000 1,000 1,000 1,000 1,000 1,000 1,000 1,000 1,000 1,000 1,000 1,000 1,000 1,000 1,000 1,	Ceo Vehicle	1224		64,000	0	64,000	0	26	26	complete
Dece Vehicle 1355 64,000 0 64,000 0 65,479 55,479 complete Mosquito Fogger 2774 8,000 0 8,000 1,000 1,000 1,000 1,000 1,000 1,000 1,000 1,000 1,000 1,000 1,000 1,000 1,000 1,000 1,000 1,000 1,000 1,000 1,000 1,000 1,000 1,000 1,000 1,000 1,000 1,000 1,000 1,000 1,000 1,000 1,000 1,000 1,000 1,000 1,000 1,000 1,000 1,000 1,000 1,000 1,000 1,000 1,000 1,000 1,000 1,000 1,000 1,000 1,000 1,000 1,000 1,000 1,000 1,000 1,000 1,000 1,000 1,000 1,000 1,000 1,000 1,000 1,000 1,000 1,000 1,000 1,000 1,000 1,000 1,000 1,000 1,000 1,000 1,000 1,000 1,000 1,000 1,000 1,000 1,000 1,000 1,000 1,000 1,000 1,000 1,000 1,000 1,000 1,000 1,000 1,000 1,000 1,000 1,000 1,000 1,000 1,000 1,000 1,000 1,000 1,000 1,000 1,000 1,000 1,000 1,000 1,000 1,000 1,000 1,000 1,000 1,000 1,000 1,000 1,000 1,000 1,000 1,000 1,000 1,000 1,000 1,000 1,000 1,000 1,000 1,000 1,000 1,000 1,000 1,000 1,000 1,000 1,000 1,000 1,000 1,000 1,000 1,000 1,000 1,000 1,000 1,000 1,000 1,000 1,000 1,000 1,000 1,000 1,000 1,000 1,000 1,000 1,000 1,000 1,000 1,000 1,000 1,000 1,000 1,000 1,000 1,000 1,000 1,000 1,000 1,000 1,000 1,000 1,000 1,000 1,000 1,000 1,000 1,000 1,000 1,000 1,000 1,000 1,000 1,000 1,000 1,000 1,000 1,000 1,000 1,000 1,000 1,000 1,000 1,000 1,000 1,000 1,000 1,000 1,000 1,000 1,000 1,000 1,000 1,000 1,000 1,000 1,000 1,000 1,000 1,000 1,000 1,000 1,000 1,000 1,000 1,000 1,000 1,000 1,000 1,000 1,000 1,000 1,000 1,000 1,000 1,000 1,000 1,000 1,000 1,000 1,000 1,000 1,000 1,000 1,000 1,000 1,000 1,000 1,000 1,000 1,000 1,000 1,000 1,000 1,000 1,000 1,000 1,000 1,000 1,000 1,000 1,000 1,000 1,000 1,000 1,000 1,000 1,000 1,000 1,000 1,000 1,000 1,000 1,000 1,000 1,000 1,000 1,000 1,000 1,000 1,000 1,000 1,000 1,000 1,000 1,000 1,000 1,000 1,000 1,000 1,000 1,000 1,000 1,000 1,000 1,000 1,000 1,000 1,000 1,000 1,000 1,000 1,000 1,000 1,000 1,000 1,000 1,000 1,000 1,000 1,000 1,000 1,000 1,000 1,000 1,000 1,000 1,000 1,000 1,000 1,000 1,000 1,000 1,000 1,000 1,000 1,000 1,000 1,000 1,000 1,000 1,000 1,000 1,000 1,000 1,000 1,000 1,000 1,000 1,	Cdsm Vehicle	1331		64 000	0	64 000	64 000	n	(64 000)	c/fwd: on order will be delivered August
Mosquite Forger 2374 8,000 0 8,000 8,000 6,550 1,450 Mayer Trailer 5005 14,000 0 14,000 14,000 14,000 14,000 14,000 14,000 14,000 14,000 14,000 14,000 14,000 14,000 14,000 14,000 14,000 14,000 14,000 14,000 14,000 14,000 14,000 14,000 14,000 14,000 14,000 14,000 14,000 14,000 14,000 14,000 14,000 14,000 14,000 14,000 14,000 14,000 14,000 14,000 14,000 14,000 14,000 14,000 14,000 14,000 14,000 14,000 14,000 14,000 14,000 14,000 14,000 14,000 14,000 14,000 14,000 14,000 14,000 14,000 14,000 14,000 14,000 14,000 14,000 14,000 14,000 14,000 14,000 14,000 14,000 14,000 14,000 14,000 14,000 14,000 14,000 14,000 14,000 14,000 14,000 14,000 14,000 14,000 14,000 14,000 14,000 14,000 14,000 14,000 14,000 14,000 14,000 14,000 14,000 14,000 14,000 14,000 14,000 14,000 14,000 14,000 14,000 14,000 14,000 14,000 14,000 14,000 14,000 14,000 14,000 14,000 14,000 14,000 14,000 14,000 14,000 14,000 14,000 14,000 14,000 14,000 14,000 14,000 14,000 14,000 14,000 14,000 14,000 14,000 14,000 14,000 14,000 14,000 14,000 14,000 14,000 14,000 14,000 14,000 14,000 14,000 14,000 14,000 14,000 14,000 14,000 14,000 14,000 14,000 14,000 14,000 14,000 14,000 14,000 14,000 14,000 14,000 14,000 14,000 14,000 14,000 14,000 14,000 14,000 14,000 14,000 14,000 14,000 14,000 14,000 14,000 14,000 14,000 14,000 14,000 14,000 14,000 14,000 14,000 14,000 14,000 14,000 14,000 14,000 14,000 14,000 14,000 14,000 14,000 14,000 14,000 14,000 14,000 14,000 14,000 14,000 14,000 14,000 14,000 14,000 14,000 14,000 14,000 14,000 14,000 14,000 14,000 14,000 14,000 14,000 14,000 14,000 14,000 14,000 14,000 14,000 14,0					0		04,000	ŭ		_ =
Water Trailer				-	0	•	8 000			Complete
Mise Plant (Small (Smal					0	•				
Caravans & Equipment				140,000	75 000		-			
Down Hole Bore Pumps And Trailers 5064 110,553 0 110,553 110,553 111,368 815 Availous Utilities 5084 70,000 82,000 152,000 152,000 153,007 154,626 154,626 Truck 5124 70,6390 0 365,000 0 154,626 154,626 Truck 5124 70,6390 0 689,227 689,227 Works Manager Vehicle 5144 0 55,000 55,000 55,005 55,058 58 Engines & Pumps (> 55,000 Otherwise Use GI4810) 3154 20,000 0 20,000 0 14,215 14,215 Trailer 5264 708,000 0 0 0 0 765,881 765,881 Communication Equipment 5314 0 0 0 0 763 763 Loader 5334 467,020 0 467,020 0 472,475 472,475 Complete 5334 467,020 0 467,020 0 472,475 472,475 Complete 5334 467,020 0 467,020 0 0 0 Airport - Plant Purchases 5374 0 8,500 8,500 0 0 0 Bant, Equip & Vehicles Total 5474 0 0 0 0 0 690 Bant, Equip & Vehicles Total 5,364,515 Reseal Town Sts 430 0 0 0 0 0 0 0 Reseal Town Sts 430 0 0 0 0 0 0 0 Reseal Town Sts 430 0 0 0 0 0 0 0 Reseal Town Sts 430 0 0 0 0 0 0 0 Reseal Town Sts 450 0 0 0 0 0 0 Reseal Town Sts 450 0 0 0 0 0 0 Reseal Town Sts 450 0 0 0 0 0 0 0 Reseal Town Sts 450 0 0 0 0 0 0 0 Reseal Town Sts 450 0 0 0 0 0 0 0 Reseal Town Sts 450 0 0 0 0 0 0 0 0 Reseal Town Sts 450 0 0 0 0 0 0 0 0 Reseal Town Sts 450 0 0 0 0 0 0 0 0 0	· · · · · · · · · · · · · · · · · · ·					•	-	-	· ·	
Narious Utilities 5084 70,000 82,000 152,000 152,000 152,000 152,000 153,007 (16,693)	· ·				240,000		ŭ		· ·	
Sweeper	·				0		,	-		
Truck 5124 756,390 0 756,390 0 689,227 689,227 Works Manager Vehicle 5144 0 55,000 55,000 55,000 55,000 55,000 55,000 Frailer 5264 708,000 0 708,000 0 765,881 765,881 Frailer 5264 708,000 0 708,000 0 765,881 765,881 Frailer 5314 0 0 0 0 765,881 Frailer 5314 0 0 0 0 0 Frailer 5334 467,020 0 477,020 0 472,475 Frailer 5334 0 0 0 0 0 Frailer 5474 0 0 0 0 Frailer 5474 0 0 0 0 Frailer 5474 0 0 0 0 0 Frailer 5474 0 0				-	82,000		•			
Works Manager Vehicle Engines & Pumps (> 55,000 55,000 55,000 55,000 55,000 55,000 55,000 55,000 55,000 55,000 55,000 55,000 55,000 55,000 55,000 55,000 55,000 55,000 55,000 55,000 55,000 55,000 55,000 55,000 55,000 55,000 55,000 55,000 55,000 55,000 55,000 55,000 55,000 55,000 55,000 55,000 55,000 55,000 55,000 55,000 55,000 55,000 55,000 55,000 55,000 55,000 55,000 55,000 55,000 55,000 55,000 55,000 55,000 55,000 55,000 55,000 55,000 55,000 55,000 55,000 55,000 55,000 55,000 55,000 55,000 55,000 55,000 55,000 55,000 55,000 55,000 55,000 55,000 55,000 55,000 55,000 55,000 55,000 55,000 55,000 55,000 55,000 55,000 55,000 55,000 55,000 55,000 55,000 55,000 55,000 55,000 55,000 55,000 55,000 55,000 55,000 55,000 55,000 55,000 55,000 55,000 55,000 55,000 55,000 55,000 55,000 55,000 55,000 55,000 55,000 55,000 55,000 55,000 55,000 55,000 55,000 50,000 50,000 50,000 50,000 50,000 50,000 50,000 50,000 50,000 50,000 50,000 50,000 50,000 50,000 50,000 50,000 50,000 50,000 50,000 50,000 50,000 50,000 50,000 50,000 50,000 50,000 50,000 50,000 50,000 50,000 50,000 50,000 50,000 50,000 50,000 50,000 50,000 50,000 50,000 50,000 50,000 50,000 50,000 50,000 50,000 50,000 50,000 50,000 50,000 50,000 50,000 50,000 50,000 50,000 50,000 50,000 50,000 50,000 50,000 50,000 50,000 50,000 50,000 50,000 50,000 50,000 50,000 50,000 50,000 50,000 50,000 50,000 50,000 50,000 50,000 50,000 50,000 50,000 50,000 50,000 50,000 50,000 50,000 50,000 50,000 50,000 50,000 50,000 50,000 50,000 50,000 50,000 50,000 50,000 50,000 50,000 50,000 50,000 50,000 50,000 50,000 50,000 50,000 50,000 50,000 50,000 50,000	·				0		ŭ		·	
Engines & Pumps (> 55,000 Otherwise Use GI4810) 5154 20,000 0 708,000 0 708,000 0 708,000 0 708,000 0 708,000 0 708,000 0 708,000 0 708,000 0 708,000 0 708,000 0 708,000 0 708,000 0 708,000 0 708,000 0 708,000 0 708,000 0 708,000 0 708,000 0 708,000 0 708,000 0 708,000 0 708,000 0 708,000 0 708,000 0 708,000 0 708,000 0 708,000 0 708,000 0 708,000 0 708,000 0 708,000 0 708,000 0 708,000 0 708,000 0 708,000 0 708,000 0 708,000 0 708,000 0 708,000 0 708,000 0 708,000 0 708,000 0 708,000 0 708,000 0 708,000 0 708,000 0 708,000 0 708,000 0 708,000 0 708,000 0 708,000 0 708,000 0 708,000 0 708,000 0 708,000 0 708,000 0 708,000 0 708,000 0 708,000 0 708,000 0 708,000 0 708,000 0 708,000 0 708,000 0 708,000 0 708,000 0 708,000 0 708,000 0 708,000 0 708,000 0 708,000 0 708,000 0 708,000 0 708,000 0 708,000 0 708,000 0 708,000 0 708,000 0 708,000 0 708,000 0 708,000 0 708,000 0 708,000 0 708,000 0 708,000 0 708,000 0 708,000 0 708,000 0 708,000 0 708,000 0 708,000 0 708,000 0 708,000 0 708,000 0 708,000 0 708,000 0 708,000 0 708,000 0 708,000 0 708,000 0 708,000 0 708,000 0 708,000 0 708,000 0 708,000 0 0 0 0 0 0 0 0 0 0 0 0 0 0 0 0 0				756,390	0		ŭ		· ·	
Trailer	•			0	55,000		55,000	-		
Communication Equipment				-	0		0	-		
Loader				708,000	0	708,000	0	-		
Airport - Plant Purchases 5374 0 8,500 0 0 0 0 690 690 Water Tanker 3,696,963 460,500 4,157,463 529,553 2,980,209 2,450,656 Roads Infrastructure Road Construction Various 4200 8,663,094 (98,650) 8,564,444 7,145,061 5,354,515 (1,790,546) Reseal Town Sts 4530 0 0 0 0 91,578 91,578 transfer to Road Construction Various Roads Infrastructure Total 8,663,094 (98,650) 8,564,444 7,145,061 5,446,093 (1,698,968) Footpath Infrastructure Footpath Infrastructure Total 200,000 0 200,000 0 0 0 0 Airport Infrastructure Total 200,000 0 1,100,000 110,000 110,619 619 619 67,669 690 Airport Infrastructure 1218 30,000 0 30,000 0 0 0 0 0 0 Aerodrome - Line Marking 1220 78,000 0 78,000 0 78,000 0 0 0 0 Pages 32 of 70 Pages 32 of 70	Communication Equipment			0	0	0	0			
Water Tanker	Loader	5334		467,020	0		0	472,475	472,475	Complete
Plant	Airport - Plant Purchases	5374	·	0	8,500	8,500	0	Ū	0	
Road Construction Various 4200 8,663,094 (98,650) 8,564,444 7,145,061 5,354,515 (1,790,546)	Water Tanker	5474		0	0	0	0			
Reseal Town Sts Reseal Town St	Plant , Equip. & Vehicles Total		1	3,696,963	460,500	4,157,463	529,553	2,980,209	2,450,656	
Reseal Town Sts 4530 0 0 0 0 91,578 91,578 transfer to Road Construction Various Roads Infrastructure Total 8,663,094 (98,650) 8,564,444 7,145,061 5,446,093 (1,698,968) Footpath Infrastructure Footpath Infrastructure Footpath Infrastructure Total 200,000 0 200,000 0 0 0 0 0 0 0 0 0 0 0		4200		8 663 094	(98 650)	8 564 444	7 145 061	5 354 515	(1 790 546)	
Roads Infrastructure Total 8,663,094 (98,650) 8,564,444 7,145,061 5,446,093 (1,698,968)	Noad Construction various	4200		8,003,094	(38,030)	8,304,444	7,143,001	3,334,313	(1,730,340)	
Footpath Infrastructure Footpath Infrastructure Footpath Infrastructure Total Airport Infrastructure Runway Construction Fog Seal & Crack Sealing Accorded for Ordinary Council Meeting to be held on Saturday 24 type 2023	Reseal Town Sts	4530			•	0				transfer to Road Construction Various
Footpaths - New And Renewal 5046 200,000 0 200,000 0 0 0 0 0 0 0 0 0 0 0	Roads Infrastructure Total			8,663,094	(98,650)	8,564,444	7,145,061	5,446,093	(1,698,968)	
Airport Infrastructure Total 200,000 0 200,000 0 0 0 0 0 0 0 0	Footpath Infrastructure									
Airport Infrastructure Runway Construction Fog Seal & Crack Sealing Accorder - Line Marking Accorder for Ordinary Council Meeting to be held an Saturday 34, upg 2023	Footpaths - New And Renewal	5046		200,000	0	200,000	0	0	0	c/fwd
Runway Construction 1210 1,100,000 0 1,100,000 110,619 619 c/fwd Fog Seal & Crack Sealing 30,000 0 30,000 0 0 0 complete According - Line Marking 1220 78,000 0 78,000 0 0 0 complete	Footpath Infrastructure Total			200,000	0	200,000	0	0	0	
Runway Construction 1210 1,100,000 0 1,100,000 110,619 619 c/fwd Fog Seal & Crack Sealing 30,000 0 30,000 0 0 0 complete According - Line Marking 1220 78,000 0 78,000 0 0 0 complete	Airport Infrastructure									
Fog Seal & Crack Sealing According - Line Marking 1218 30,000 0 30,000 0 0 0 complete 1220 78,000 0 78,000 0 0 0 complete According for Ordingry Council Meeting to be held an Saturday 34 June 2023	· ·		1210	1 100 000	n	1 100 000	110 000	110 619	619	c/fwd
Aerodrome - Line Marking Accords for Ordinary Council Meeting to be held on Seturday 24 June 2022					0		,	110,019		1 7
Agenda for Ordinary Council Meeting to be held an Saturday 24 June 2022					0		ŭ	0		1
Algority of Media for Ordinary Council Meeting to be held on Saturday 24 June 2023					U	76,000	٥	U		
	Agenda for Ordinary Council Meeting to be Airport Infrastructure Total	held on Saturday 24	June 2023	1,208,000	-0	1,208,000	110,000	110 610	610	Page 32 of 70

NOTES TO THE STATEMENT OF FINANCIAL ACTIVITY For the Period Ended 31 May 2023

Note 8a: CAPITAL EXPENDITURE

Assets	GL Account	Job	Original Annual Budget	Budget Changes	Amended Annual Budget	Amended YTD Budget	YTD Actual	Variance (Under)/Over	Comments
Other Infrastructure									
Yc - Upgrade To Entry Garden	2436	YCC04	3,000	0	3,000	3,000	0	(3,000)	cancel
Yc - Water Fountain (Of Toilet Block)	2436	YCC07	5,000	0	5,000	5,000	0	(5,000)	
Yc - Landscaping	2436	YCC09	10,000	0	10,000	10,000	0	(10,000)	
Yc - Racks For Sporting Equipment	2436	YCC10	2,000	0	2,000	2,000	0	(2,000)	c/fwd
Kz - Paving Of Courtyard (Approx 15X 6M)	2440	KZC07	27,000	0	27,000	27,000	0	(27,000)	c/fwd
Kz - Reticulation And Reseeding Of Lawn	2440	KZC08	5,000	0	5,000	5,000	0	(5,000)	
Kz - Shade Over Playground	2440	KZC10	40,000	0	40,000	40,000	0	(40,000)	c/fwd
Refuse Site - Capital Upgrade And Expantion	2824		52,500	0	52,500	52,500	0	(52,500)	
Cemetery - Other Infrastructure	3274		50,000	0	50,000	50,000	9,875	(40,125)	in progress
									c/fwd, underway but won't be complete
Town Drinking Fountain	3286		5,000	0	5,000	0	0	0	by 30/6
Cornish Lift	3624		35,000	0	35,000	0	0	0	on hold
Pool - Main Pool, Wading Pool & Other Infrastructure	3694		270,000	0	270,000	270,000	0	(270,000)	Underway
Lions Park - Landscaping (Includes Removal Of Bmx Track)	4015	SR13	120,000	0	120,000	0	19,830	19,830	c/fwd
Lions Park - Seating And Tables	4015	SR14	50,000	0	50,000	0	0	0	c/fwd
Lions Park - Bbq	4015	SR15	20,500	0	20,500	0	0	0	c/fwd
Cornish Lift	4174	1123	0	0	0	0	400	400	on hold
Mainstreet Scaping - General	4984	MS01	0	0	0	0	1,800	1,800	jnl to 0692 or MS03
Mainstreet Scaping - Street Sculptures	4984	MS03	95,000	99,550	194,550	99,550	172,623	73,073	underway, c/fwd \$11k
Meeka Bicycle Trail	5378		50,000	0	50,000	0	0	0	unsure what council want, discuss
Peace Gorge	5380		140,302	0	140,302	0	0	0	unsure what council want, discuss
Meeka South Drive - Heritage	5388		120,016	0	120,016	0	0	0	unsure what council want, discuss
Meeka Town Walk - Heritage	5389		21,500	0	21,500	0	0	0	unsure what council want, discuss
Canyon Trail & Bridge - Inc. Research & Planning	5390		70,000	0	70,000	0	0	0	c/fwd
Meeka Town Drive - Heritage	5394		70,885	0	70,885	0	0	0	c/fwd
Welcome Park & Information Bay Capital Expenditure	5399		66,000	0	66,000	0	0	0	c/fwd
Entry Statement & Signs	5424		120,000	0	120,000	0	29,062	29,062	underway, c/fwd \$70k
Other Infrastructure Total			1,448,703	99,550	1,548,253	564,050	233,590	(330,460)	
Capital Expenditure Total			17,481,342	480,898	17,962,240	9,277,899	9,552,075	274,176	

Note 8b: CAPITAL EXPENDITURE - Roads Infrastructure Detail

		Original Annual	Amended Annual	Amended YTD		Variance	
Assets	Job	Budget	Budget	Budget	YTD Actual	(Under)/Over	Comments
Grids Installation	1262	101,200	101,200	0	0		Council Funded
Grids Construction	1266	240,000	240,000	0	192,257	192,257	Council Funded
Road Construction Misc	1267	600,000	600,000	600,000	29,378	(570,623)	Council Funded
Water Bores	1268	155,250	0	0	0	0	Council Funded
Cut Off Walls And Drainage General	1269	200,000	200,000	0	45,000	45,000	Council Funded
Landor Rd - Roads To Recovery Funded	A66	0	0	0	816,228	816,228	R2R & Council Funded
Ashburton Downs Rd - Roads To Recovery Funded	A67	785,619	785,619	785,612	1,471	(784,141)	R2R & Council Funded
Landor Road - Bbrf Funded Business Case	BB66	2,089,759	2,089,759	2,089,757	2,276,277	186,520	BBRF & Council Funder
Mt Clere Rd - Construction	C1	110,000	0	0	0	0	Council Funded
Alternate Heavy Haulage Road - Council Funded	C135	25,000	25,000	0	0	0	Council Funded
High Street - Construction	C43	112,000	43,800	12,430	4,500	(7,930)	Council Funded
Savage Street - Construction	C44	112,000	43,800	0	4,500	4,500	Council Funded
Douglas Street - Construction	C54	175,000	275,000	0	14,335	14,335	Council Funded
Ashburton Downs-Meekatharra Rd - Construction	C67	300,000	503,000	0	0	0	Council Funded
Flood Damage- Landor Road	F66	0	0	0	1,758	1,758	WANDRRA
Flood Damage - Landor Road	FD66	0	0	0	1,850	1,850	WANDRRA
Agrn: 899 (Feb 2020) General Expense	FDC00	600,000	600,000	600,000	31,755	(568,245)	WANDRRA
Agrn: 899 (Feb 2020) Flood Damage - Meekatharra - Mt Clere Road	FDC1	0	0	0	136,061	136,061	WANDRRA
Agrn: 899 (Feb 2020) Flood Damage - Trillbar Road	FDC24	0	0	0	12,678	12,678	WANDRRA
Agrn: 899 (Feb 2020) Flood Damage - Milgun Yarlarweelor Road	FDC26	0	0	0	522,535	522,535	LCRIP
Agrn: 899 (Feb 2020) Flood Damage - Munarra Station Road	FDC31	0	0	0	33,597	33,597	RRG
Landor Road - Local Roads & Community Infrastructure Program	LR66	2,000,000	2,000,000	2,000,000	1,197,764	(802,236)	R2R & Council Funded
Landor Rd - Regional Roads Funded	R66	0	0	0	80,678	80,678	RRG
R2R Ashburton Downs Road	R67	0	0	0	10,900	10,900	RRG
Landor Rd - Regional Road Group Funding	RR66	0	0	0	2,198	2,198	WANDRRA
Ashburton Rd - Regional Road Group Funding	RR67	1,057,266	1,057,266	1,057,262	1,428	(1,055,834)	WANDRRA
Roads Infrastructure Total		8,663,094	8,564,444	7,145,061	5,446,093	-1,698,968	
Comments							
Net Flood Damage Works		600,000	600,000	600,000	186,300	-413,700	WANDRRA

Note 9: CAPITAL DISPOSALS

Original Budget	Profit/(Loss) of A	Asset Disposal	Current Bud	lget Profit/(Loss) of Ass	set Disposal			Actual YTD		
Net Book Value	Proceeds	Profit (Loss)	Net Book Value	Proceeds	Profit (Loss)	Asset Description	Net Book Value	Proceeds	Profit (Loss)	Comment
\$	\$	\$								
						Education and Welfare				
28,868	15,000	(13,868)		15,000		2010 Hiace 3.0L T/D C/Bus M/T - Youth Centre	0	0	0	
						Transport				
35,000	35,000	0		45,909		Low Loader - Roadwest	33,341	45,909	12,568	
10,630	20,000	9,370		20,000		Multipac Muli-Tyred Roller - 1Chz995D	0	0	0	
26,300	20,000	(6,300)		20,000		Vibratory Compactor Cs573C Roller	0	0	0	
0	3,500	3,500		3,500		Tow behind roller	0	0	0	
0	8,000	8,000		2,818		1968 Bhb Fuel Trailer (Ex M.R.D.)	0	2,818	2,818	
9,143	15,000	5,857		15,000		Howard Porter 4Wheel Trailer Construction	0	0	0	
2,862	5,000	2,138		5,000		Single Axle Dolly (Rebuilt 2014)	0	0	0	
5,847	20,000	14,153		22,727		2001 Scout 3500 Cement Truck	5,130	22,727	17,597	
11,576	90,000	78,424		90,000		Caterpillar D6N Dozer 2004	0	0	0	
48,445	30,000	(18,445)		30,000		Caterpillar Hydraulic Excavator	0	0	0	
24,748	30,000	5,252		21,818		1971 Custom Made Triaxle Wide Deck - Low Loader	23,247	21,818	(1,429)	
22,543	35,000	12,457		32,273		Side Tipping Trailer	21,621	32,273	10,652	
22,543	35,000	12,457		33,182		Side Tipping Trailer	21,621	33,182	11,561	
33,637	65,000	31,363		65,000		1Tkp 982 - Howard Porter Tri Axle Side Tipping Trailer	0	0	0	
19,914	25,000	5,086		25,000		Haulmore Semi-Trailer	0	0	0	
19,883	25,000	5,117		25,000		Haulmore Semi-Trailer	0	0	0	
6,453	7,000	547		7,000		Bosich Bogie Dolly	0	0	0	
93,994	70,000	(23,994)		90,909		1988 Drake Quad Trailer	88,612	90,909	2,297	
822	7,000	6,178		7,000		Custom Made - 2-Axle Dolly	0	0	0	
39,708	15,000	(24,708)		26,364		2012 Bailey Tri Axle Water Tanker Trailer	37,579	26,364	(11,215)	
9,652	12,000	2,348		12,000		Water Tanker - Ex Burrows	0	0	0	
6,399	7,000	601		7,000		1975 Bosich Tandem Axle Dolly	0	0	0	
0	0	0		471,289		Other assets	843,681	855,091	11,410	
				0						
				0		Other Properties and Services				
43,355	43,000	(355)		43,000		2020 Toyota Prado GLX - DCEO	0	0	0	
0	0	0		43,636		2020 Toyota Prado GLX -WSM	49,659	43,636	(6,023)	
46,241	47,000	759		47,000		2017 Toyota Prado GLX - CDSM	0	0	0	
568.563	684,500	115.937	0	1.227.425		0	1.124.490	1,174,727	50.237	

ACTIONS TAKEN UNDER DELEGATED POWER REQUIRING NOTIFICATION TO COUNCIL

Write Offs

There were no actions taken under delegated powers in accordance with Delegation 05 – Power to Waive or Write off Debts in May 2023 that require reporting to Council.

Purchase Orders

There were no purchase orders to be presented to Council.

9.2.2 OUTSTANDING DEBTORS

Applicant:NilFile Ref:NilDisclosure of Interest:Nil

Date of Report: 15 June 2023 **Author:** Peter Dittrich

Deputy Chief Executive Officer Signature of Author

Senior Officer: Kelvin Matthews

Chief Executive Officer Signature Senior Officer

Summary:

Attached is a copy of the detailed outstanding Sundry Debtors.

Background:

At the end of every month an aged detailed trial balance is performed.

The following applies to all outstanding debtors –

>30 day Outstanding debtors with an account older than 30 days are sent a statement

>60 day Outstanding debtors with an account older than 60 days or more are sent a reminder letter and are followed up with a phone call and/or email if possible

>90 day Outstanding debtors with an account older than 90 days will be sent to a debt collection agent.

Comment:

Council policy 4.11 stipulates sundry debt collection. Some matters with particular circumstances may be referred to Council for consideration.

Consultation:

Kelvin Matthews - Chief Executive Officer

Statutory Environment:

Nil

Policy Implications:

4.11 Sundry Debt Collection

Financial Implications:

Loss of revenue

Strategic Implications:

Nil

Voting Requirements:

Simple Majority

Officers Recommendation / Council Resolution:	
Officers Recommendation / Council Resolution: Moved: Seconded: That Council receives the outstanding monthly Debtor Trial Balance for May 2023. CARRIED / LOST	
That Council receives the outstanding monthly De	ebtor Trial Balance for May 2023.
	CARRIED / LOST

Debtors Trial Balance

As at 31.05.2023

		As at 31.05	.2023						
Debtor #	Name	Credit Limit	02.03.20		01.04.2023	01.05.2023	31.05.2023	Total	
			GT 90 days		GT 60 days	GT 30 days	Current		
				Of					
			Olde						
			Invoi						
A178	A.C.N. 633 941 287 PTY LTD		(90Day 391.05	302	0.00	0.00	0.00	391.05	
A132	AIRBORNE RESEARCH SOUTH AU		0.00	0	0.00	0.00	22.00	22.00	
A175	ALL NORTH HELICOPTERS PTY		22.00	302	0.00	0.00	0.00	22.00	
A175	ANAMIC PTY LTD		0.00	0	0.00	0.00	26.93	26.93	
D096	ANDREW PETER DEAN		80.82	400	0.00	0.00	0.00	80.82	
D087	AVIATION UTILITIES PTY LTD		212.36	173	0.00	0.00	0.00	212.36	
B134	BINSIAR, ANDREW (JNR)		0.00	0	0.00	0.00	0.00	-633.66	
B064	BROWN, CLINTON		0.00	0	0.00	50.88	0.00	50.88	
B150	BRYCE, DAVID JAMES		0.00	0	0.00	0.00	23.10	23.10	
B021	BUNBURY AERO CLUB (INC)		0.00	0	0.00	0.00	93.56	93.56	
B147	BYRON BAY AIR CHARTER PTY		27.23	366	0.00	0.00	0.00	27.23	
C172	CENTRAL WEST HEALTH AND RE		592.40	114	0.00	0.00	0.00	592.40	
K043	CHRIS CLANCY & KADISEN KIN		11504.28	596	0.00	0.00	0.00	11504.28	Debt Collector - payment plan
C098	COCKLES PTY LTD		44.91	338	0.00	0.00	0.00	44.91	Bost Concotor paymont plan
C021	COMPLETE AVIATION SERVICES		0.00	0	0.00	0.00	1964.76	1964.76	
C065	CONTRACT AQUATIC SERVICES		2600.00	376	0.00	0.00	2600.00	5200.00	
C143	CORAL COAST HELICOPTER SER		44.00	338	0.00	0.00	0.00	44.00	
C0222	CORSAIRE PTY LTD		0.00	0	0.00	85.55	0.00	85.55	
C033	CURTIN FLYING CLUB INC		0.00	0	0.00	0.00	0.00	-22.00	
C200	Capstone Aviation Services		49.24	173	0.00	0.00	0.00	49.24	
D086	DEBA INTERNATIONAL PTY LTD		62.10	173	0.00	31.05	62.10	155.25	
D1	DEPARTMENT OF EDUCATION		70119.17	1106	0.00	0.00	0.00	70119.17	Follow up with CDSM
D119	DESROSIERS, NICOLE		550.00	762	0.00	0.00	0.00	550.00	·
C201	Department of Communities		400.00	137	0.00	0.00	0.00	400.00	
E009	ESPERANCE AIR SERVICES		85.29	173	0.00	0.00	0.00	85.29	
F065	FLIGHT STANDARDS PTY LTD		22.00	400	0.00	0.00	0.00	22.00	
F049	FORTESCUE HELICOPTERS PTY		220.00	302	0.00	44.00	0.00	264.00	
F047	FRONTIER HELICOPTERS PTY L		25.06	173	0.00	0.00	0.00	25.06	
G011	GERALDTON AIR CHARTER		53.86	173	0.00	0.00	0.00	53.86	
G108	GIULIANO, JOE TREVOR JOHN		0.00	0	0.00	0.00	0.00	-10.56	
G008	GOLDFIELDS AIR SERVICES		72.22	173	0.00	0.00	0.00	72.22	
G080	GRBIC, RICKY		0.00	0	0.00	0.00	0.00	-136.01	
G052	GROUNDWATER CONSULTING SER		0.00	0	0.00	0.00	0.00	-22.08	
Н086	HARTE, MICHAEL JOHN		44.00	173	0.00	0.00	0.00	44.00	
H014	HELIBITS PTY LTD (HELIWEST		158.36	400	0.00	0.00	0.00	158.36	

Debtors Trial Balance

As at 31.05.2023

		As at 31.0	5.2023					
Debtor #	Name	Credit Limit	02.03.20	23	01.04.2023	01.05.2023	31.05.2023	Total
			GT 90 days	_	GT 60 days	GT 30 days	Current	
				Of				
			Olde					
			Invoi					
11003	HELTOODEED BILL GERVIOES D		(90Day		0.00	0.00	44.00	44.00
H093 H150	HELICOPTER FILM SERVICES P		0.00	172	0.00	0.00	44.00	44.00 1.94
н150	HELICOPTER LOGISTICS PTY L		1.94	173			0.00	71.85
но 96	HOOD GLENN NEIL		23.95	173 0	23.95	23.95	0.00	5500.00
ни62 I035	HORIZON POWER (CARNARVON)		176.00	344	0.00	0.00	5500.00 0.00	176.00
1033	ICONIC CATERING		52.42	302				
	INNOVAERO OPERATIONS PTY L				0.00	0.00	0.00	52.42
J063 J018	J & D AIR SERVICES PTY LTD JANDAKOT FLIGHT CENTRE		26.93	400	0.00	0.00	0.00	26.93 80.82
J018 J064			27.54	173	0.00	80.82	0.00	27.54
	JANDAKOT HELI-CO PTY LTD		27.54 88.00	173				110.00
V027 J065	JEFFRY PAUL VAN SCHIE JETSTREAM ELECTRICAL		66.33	173	22.00	0.00	0.00	66.33
J083 J038	JIDI JIDI ABORIGINAL CORPO		293.64	453	0.00	0.00	0.00	293.64
K003			50.00	455 97	1695.00			1745.00
C171	KARALUNDI ABORIGINAL EDUCA			97		0.00	0.00	-176.00
K004	KAREN CREDLAND		0.00 396.05		0.00	0.00	0.00	396.05
K004 K067	KILLARA STATION		1152.65	175 113	661.40		0.00	
K007 K027	KOREWHA, CLIFFORD		0.00	113	0.00	0.00	775.82 601.67	2589.87 601.67
L015	KYANGA, ROBERT		88.72	428		0.00	0.00	88.72
L015	LACY CONTRACTING SERVICES		0.00	428	0.00	0.00		162.48
	LEANNE SHARROCK (MEEKA GIF			0	0.00	0.00	162.48	162.48
MV01 M227	MADER VALLEY INVESTMENTS P MAJOR BLUE AIR PTY LTD		0.00 138.60	428	0.00	39.29	78.58 0.00	138.60
M227 R115	MALCOLM RYDER		0.00	420	0.00	200.00	0.00	200.00
S134	MARK STURGEON		0.00	0	321.82	0.00	0.00	321.82
MC1D	MEEKATHARRA CARAVAN PARK		0.00	0	0.00	0.00	68.10	68.10
M021	MEEKATHARRA COMMUNITY RESO		0.00	0	0.00	0.00	366.00	366.00
M03D	MEEKATHARRA CORNER STORE		0.00	0	0.00	0.00	26.10	26.10
R052	MEEKATHARRA RACE CLUB		230.31	240	0.00	0.00	0.00	230.31
M162	MEEKATHARRA RANGELANDS BIO		111.53	115	0.00	0.00	0.00	111.53
M148	MELISSA PRICE MP		5.25	863	0.00	0.00	0.00	5.25
M209	MENTAL HEALTH - WACHS MIDW		814.70	260	0.00	0.00	0.00	814.70
M209 M141	MIDWEST SEPTICS		296.20	348	0.00	0.00	0.00	296.20
M141 M271	MORT, MICHELLE ANNE		0.00	340	0.00	0.00	25.44	25.44
M271 C031	MRS KATHLEEN COLE		23.20	302	0.00	0.00	0.00	23.44
M173	MT AUGUSTUS TOURIST PARK		0.00	0	0.00	24.65	0.00	24.65
M234	Mama Moon's Bakery		6458.64	173	0.00	0.00	0.00	6458.64
14774	rama MOON S Dakery		0430.04	1/3	0.00	0.00	0.00	0430.04

In Negotiation

Debtors Trial Balance

As at 31.05.2023

		As at 31.0	5.2023					
Debtor #	Name	Credit Limit	02.03.20	123	01.04.2023	01.05.2023	31.05.2023	Total
			GT 90 days	_	GT 60 days	GT 30 days	Current	
				Of				
			Olde					
			Invoi					
D174			(90Day		0.00	2 22	0.00	74.05
B174	Merome Beard		74.05	114	0.00	0.00	0.00	74.05
C113	NATIONAL JET EXPRESS PTY L		0.00	0	0.00	0.00	55406.58	55406.58
N051	NZF AERO PTY LTD		0.00	0	23.10	0.00	0.00	23.10
0031	OUTLINE GLOBAL		92.80	173	0.00	0.00	22.08	114.88
L011	PAUL LYONS AVIATION PTY LT		0.00	0	0.00	163.55	0.00	163.55
Y1	PAUL YATES		0.00	0	0.00	0.00	0.00	-50.88
P109	PENJET PTY LTD		1877.59	173	578.76	915.25	578.76	3950.36
P116	POINT AVIATION PTY. LTD (G		103.14	433	0.00	0.00	0.00	103.14
P058	POLICE AIR WING SUPPORT UN		156.42	338	0.00	0.00	78.21	234.63
R043	RACHLAN HOLDINGS PTY LTD		22.00	99	0.00	0.00	0.00	22.00
R117	RACWA HOLDINGS PTY LTD		0.00	0	0.00	0.00	55000.00	55000.00
R099	ROTOR-LIFT PTY LIMITED		0.00	0	0.00	0.00	55.26	55.26
RW01	ROTORWEST PTY LTD		0.00	0	0.00	74.26	52.31	126.57
R009	ROYAL AERO CLUB OF WA		158.80	173	0.00	0.00	0.00	158.80
R005	ROYAL FLYING DOCTOR SERVIC		0.00	0	0.00	15559.37	0.00	15559.37
R006	ROYAL MAIL HOTEL		176.00	345	0.00	0.00	0.00	176.00
S23	SANDFIRE RESOURCES NL		0.00	0	0.00	0.00	0.00	-108.36
S055	SHINE AVIATION SERVICES		0.00	0	0.00	0.00	321.07	321.07
M228	SHIRE OF MOUNT MAGNET		0.00	0	0.00	0.00	4901.98	4901.98
W045	SIMON WILDING		0.00	0	0.00	0.00	0.00	-25.05
K068	SIROUS KOUSARI		0.00	0	0.00	22.00	0.00	22.00
S007	SKIPPERS AVIATION		0.00	0	0.00	0.00	3165.00	3165.00
S078	STAR AVIATION PTY LTD		280.67	435	0.00	0.00	92.80	373.47
T017	TEXRIO PTY LTD		0.00	0	0.00	0.00	0.00	-72.22
S154	THOMAS SPRIGG		16.50	545	0.00	0.00	0.00	16.50
T081	THUROONA SERVICES PTY LTD		869.30	300	0.00	0.00	0.00	869.30
U013	UNITED AERO HELICOPTERS		0.00	0	0.00	0.00	0.00	-212.36
U004	UNIVERSITY FLYING CLUB		22.00	302	0.00	0.00	0.00	22.00
V034	VANGO MINING LIMITED		176.00	345	0.00	0.00	0.00	176.00
54	Variety The Children Chari		1178.80	175	0.00	0.00	0.00	1178.80
P081	WA POLICE CRIME PREVENTION		312.84	173	0.00	0.00	0.00	312.84
W112	WALTER WHIP & THE FLAMES		655.00	1659	0.00	0.00	0.00	655.00
W082	WELLER, MARK JOSEPH		44.00	338	0.00	0.00	0.00	44.00
W062	WEST COAST AIR SERVICES PT		125.39	173	0.00	0.00	0.00	125.39
W075	WESTCOAST SEAPLANES PTY LT		0.00	0	0.00	0.00	0.00	-129.40

Printed on: 15.06.23 at 11:18 *** SHIRE OF MEEKATHARRA ***

Debtors Trial Balance

As at 31.05.2023

Debtor	# Name	Credit Limit	02.03.2023	01.04.2023	01.05.2023	31.05.2023	Total
			GT 90 days Age	GT 60 days	GT 30 days	Current	
			Of				
			Oldest				
			Invoice				
			(90Days)				
L072	WILLIAM DONALD LLOYD		0.00 0	0.00	44.00	0.00	44.00
Y025	YUGUNGA-NYA NATIVE TITLE A	A	0.00 0	0.00	768.89	0.00	768.89
Y018	YULELLA INCORPORATED		0.00 0	0.00	0.00	5191.08	5191.08
	Totals Credit Balances:	-1598.58	104244.25	3326.03	18127.51	137305.77	261404.98

9.2.3 LIST OF ACCOUNTS ENDED 31 MAY 2023

Applicant: Nil

File Ref:

Disclosure of Interest: Nil

Date of Report: 15 June 2023 **Author:** Peter Dittrich

Deputy Chief Executive Officer Signature of Author

Senior Officer: Kelvin Matthews

Chief Executive Officer Signature of Author

Summary:

Accounts are to be presented to council for payments.

Background:

List of accounts

- (1) If the local government has delegated to the CEO the exercise of its power to make payments from the municipal fund or the trust fund, a list of accounts paid by the CEO is to be prepared each month showing each account paid since the last such list was prepared -
 - (a) the payee's name;
 - (b) the amount of the payment;
 - (c) the date of the payment; and
 - (d) sufficient information to identify the transaction.
- (2) A list of accounts for approval to be paid is to be prepared each month showing
 - (a) each account which requires council authorization in that month
 - (i) the payee's name
 - (ii) the amount of the payment; and
 - (iii) sufficient information to identify the transaction; and
 - (b) the date of the meeting of the council to which the list is to be presented.
- (3) A list prepared under sub-regulation (1) or (2) is to be
 - (a) presented to the council at the next ordinary meeting of council after the list is prepared; and recorded in the minutes of that meeting.

Comment:

The list of accounts paid under sub-regulation (1) is attached and the totals are as follows:

Trust Total	\$0.00 \$1,107,642.53
Air BP	\$38,710.71
Municipal	\$1,068,931.82
3.6 1	Φ1 0C0 031 0 3

Consultation:

Kelvin Matthews – Chief Executive Officer

Statutory Environment:

Local Government (Financial Management) Regulations 1996 S.6.10.13 List of Accounts.

Policy Implications:

Nil

Financial Implications:

Accounts to be paid

Strategic Implications:

Nil

Voting Requirements:

Simple Majority

Officers Recommendation / Council Resolution:

Moved:

Seconded:

That Council receives the attached list of creditor accounts paid under delegated power.

CARRIED / LOST

List of Accounts Due & Submitted to Committee May-23

Chq/EFT	Date	Name	Description	Amount	AIR BP
EFT20572	02/05/2023	Aerodrome Management Services Pty Ltd (AMS)	Anual Aerodrome Electrical Technical Inspection and Aerodrome	20593.42	
			Technical Inspection as per Proposal # ENG3223 / QU05455		
EFT20573	02/05/2023	AIT Specialists Pty Ltd	Fuel Tax Credits 21/12/22 to 31/03/23	1538.90	
EFT20574	02/05/2023	Badgemore Consulting	Provision of Consulting Services Karen Bateman	8150.00	
EFT20575	02/05/2023	Barkley Day	Council meeting, HBTP & Audit meeting 22/04/23	1413.36	
EFT20576	02/05/2023	Bulldog Contracting	Extend concrete river crossing at Moorarie Homestead by	179300.00	
			Westside 30m x 8.6m x 150mm East side 20m x 8.6m x 150mm		
			300mm x 300mm edge thickening all the way around the pad Per		
			quote emailed to RAS and WorksMgr on 13/2/23		
EFT20577	02/05/2023	Digga West	2000mm broom for CAT 272DAC with replacement brush and	9902.64	
			cutting edges, nuts and bolts to suit per quote #P956		
EFT20578	02/05/2023	Great Boulder Resources Ltd	Rates refund for assessment A8644 E51/1974	487.80	
EFT20579	02/05/2023	Harvey James Nichols	Council meeting, HBTP & Audit meeting 22/04/23	900.00	
EFT20580	02/05/2023	Judith Christine Holden	Council meeting, HBTP & Audit meeting fee 22/04/23	750.00	
EFT20581	02/05/2023	Kevill's Electrical Contracting Pty Ltd	supply and install 3kw solar system with slimline lithium deep	13000.00	
			cycle 200ah batteries x4 as per quote 514 1st Payment		
EFT20582	02/05/2023	Mark Smith	Council meeting, HBTP & Audit meeting 22/04/23	750.00	
EFT20583	02/05/2023	Matthew Hall	Council Meeting & HBTP meeting fees & Audit 22/04/23	1175.74	
EFT20584	02/05/2023	Meeka Metals Ltd	Rates refund for assessment A7637 E51/1625	151.51	
EFT20585	02/05/2023	Murchison Rubbish Services	Domestic Collection	22635.45	
EFT20586	02/05/2023	Northampton Grader Hire	Grading Peace Gorge Rd and other minor roads around	4477.00	
			Meekatharra		
EFT20587	02/05/2023	Perfect Computer Solutions Pty Ltd (PCS)	Annual Service and provision for support set up EANB on domain	297.50	
			& do windows updates, remove unnecessary software. Install		
			Office 2019 on EANB & also install promaster key with the		
			activation details.		
EFT20588	02/05/2023	Refuel Australia (Geraldton Fuel Company)	Delivery of 15,000L of diesel delivered to Shire depot @ \$1.84/L	27763.76	
	02/05/2022	2 151: 2 : 2 : (2522) 2	inc GST	40700 70	
EFT20589		Royal Flying Doctor Service (RFDS) Western Operations	26963 Landing Charges December 23	12790.72	
EFT20590	02/05/2023	Skippers Aviation Pty Ltd	Flights for Helene Bartleson for Stage 3 Cemeteries Management	726.00	
			Plan. Perth to Meekatharra Wednesday 6/09/23 Meekatharra to		
			Perth Friday 15/09/23		

Chq/EFT	Date	Name	Description	Amount	AIR BP
EFT20591	02/05/2023	Statewide Traffic WA	Traffic Management for Median Strip Upgrade, Meekatharra in	31364.03	
			April 2023 as per quote 10/10/2022 including Traffic Management		
			Plan for Main Roads		
EFT20592	02/05/2023	Sydney Tools Pty Ltd	P/N: 157795 tradequip 7002t bench vice fixed HD 200mm	273.90	
EFT20593	02/05/2023	Transport Spares & Equipment Pty Ltd ATF Irwin Transport	TE1917 axle nut socket	238.16	
		Spares & Equipment Trust			
EFT20594	02/05/2023	YugungaNya Native Title Aboriginal Corporation	Refund of bond hall hire & key bonds	555.00	
EFT20595	05/05/2023	Access Electrical Contracting	Oval Reticulation pump requires attention and reported by Rigby.	5792.66	
			Replace DOL motor contactor and overload with new. Replace old		
			3 phase 32A motor protection corcuit breaker and enclose with		
			new.		
EFT20596	05/05/2023	Advanced Protection Plus Pty Ltd	Security Patrols for Median Strip upgrade 1216 April 2023 ~69pm	1672.00	
			(or as required)		
EFT20597	05/05/2023	Auski Motel Bar & Bistro	Accommodation for Lachlan MacDonald Arriving 16/04/2023	1010.00	
			Departing 21/04/2023 Confirmation# 75301		
EFT20598	05/05/2023	Australia Post	Postage April 23	295.38	
EFT20599	05/05/2023	Batavia Furniture & Bedding (Comfort Style)	Furnishing of Unit 2/16 Regan St	6417.00	
EFT20600	05/05/2023	BOC Gases	Cylinder Rent Oxy & Acetylene 29/03/23 to 27/04/23	50.82	
EFT20601	05/05/2023	Brendan Hall Carpentry Pty. Ltd.	Lot 205 Hill St. Lift/pack house to level. Restump front and back	12936.00	
			deck. Supply & fit new glass to door at Kids Zone.		
EFT20602	05/05/2023	Canine Control	Ranger Services 18 & 19/04/23	4015.00	
EFT20603	05/05/2023	Carey Right Track Foundation	Bond refund Sports Complex Bond 11/04 to 15/04/23	580.00	
EFT20604	05/05/2023	Cloud Payment Group (Cloud Collections P/Ltd)	Debt Collection Rates & Debtors 1/04/23 to 30/04/23	2069.82	
EFT20605	05/05/2023	Commercial Hotel	4 x motel rooms for the Vet Programme check in 18/4/23, check	3357.00	
			out 22/4/23. Lunch for Councillors & Staff 22/04/23.		
			Accommodation for Councillors 21/04/23.		
EFT20606	05/05/2023	Corsign WA Pty Ltd	Traffic signs. Flexible bollard 800mm white surface mount	2059.20	
EFT20607	05/05/2023	Easifleet (Easi Salary)	Adrian Baumgarten Novated Lease fortnight ending 1/05/23	854.46	
EFT20608	05/05/2023	Elite Electrical Contracting	28 Connaughton Street air con replacement. 2 quotes recieved	9632.15	
			and accepted Elite electrical. 3x 2.5 kw Fujitsu ac. 1x 7.1 kw fujitsu		
			ac. Inspect aircon unit & decommission at Lot 1/16 Regan St. Raise		
			outdoor AC units off the ground & complete ducting & mounting		
			to standard.		
EFT20609	05/05/2023	Fujifilm Business Innovation Australia Pty Ltd	Office Printing April 23 DPP455, C6688, C6685 Admin & Depot	538.46	

Chq/EFT	Date	Name	Description	Amount	AIR BP
EFT20610	05/05/2023	Great Northern Rural Services (Crt)	Airport, supply 3 drums of GENF PANZER 450 20L as per quote #20160569.	475.20	
EFT20611	05/05/2023	Helen Smith	Coordination of the Murdoch Vet Program 2023 including receiving animals & completing the necessary documentation.	5470.00	
EFT20612	05/05/2023	Josh Byrne & Associates	Landscape Detailed Design for Lions Park development including detailed drawings, technical specifications for documentation package for tender as per proposal	1977.80	
EFT20613	05/05/2023	Keenan Flanagan	Reimbursement Application for working with children check	87.00	
EFT20614	05/05/2023	Lock, Stock & Farrell	Additional Keys for Squash Court	176.00	
EFT20615	05/05/2023	MacDonald, Lachlan	Reimbursement for Working with Children check Ashanta Anderson	87.00	
EFT20616	05/05/2023	Moorarie Pastoral & Contracting Pty Ltd (JJ & JC Mahony)	Grading Moorarie homestead to Yalgar River Grading Moorarie homestead to Mt Gould 93 hours @ \$209 per hr incl GST	19437.00	
EFT20617	05/05/2023	Netstar Australia Pty Ltd	WebAVM Service Access includes 124 messeges per month Monthly	132.00	
EFT20618	05/05/2023	Norris & Hyde It (NHIT) Pty Ltd	Phone system hosting per quote 8787 May 23	79.95	
EFT20619	05/05/2023	Perfect Computer Solutions Pty Ltd (PCS)	Youth Centre, new PC, Acer Notebook & 24"Monitor. Monthly fees.	3812.50	
EFT20620	05/05/2023	S.A. Hines Contracting	Revised Quote # 0369/2 gate will no longer be sliding and will be double opening bringing the price down as advised by Syd Anderson. Supply and install new fencing down side and front with manually operated gate. 81 Darlot street as per quote #0369. Works to begin April 2023.	21037.50	
EFT20621	05/05/2023	Transport Spares & Equipment Pty Ltd ATF Irwin Transport Spares & Equipment Trust	Teflon round greaseless plate	2640.00	
EFT20622	05/05/2023	Western Tyre Force	1TYJ661, 2x 16x8.508 tyres for Kubota Zero turn mower front axle	165.00	
EFT20623	05/05/2023	Winc Australia Pty Ltd (Staples)	Administration, stationery	671.54	
EFT20624		Wintersun HotelMotel Geraldton	Accommodation and Meals for: Harvey Nichols 0488 981 388 check 20/01/23 to 22/02/23. Meals for: Clifford Korewha 9/02/23 to 11/02/23. Accommodation for: Alistair Finlayson 27/04/23 to 28/04/23.	637.20	

Chq/EFT	Date	Name	Description	Amount	AIR BP
EFT20625	05/05/2023	Wynne, Mandy (Sole Trader)	Preparation of March 2023 BAS, Annual FBT Return, Bank	5075.40	
			Reconciliation & ongoing Accounting support for April 2023		
EFT20626	05/05/2023	YugungaNYA Native Title Aboriginal Corporation	Bond refund Hire of Sports Complex 27/04/23	580.00	
EFT20627	18/05/2023	Access Electrical Contracting	Relocate Powerpoint on East Light Tower	4131.60	
EFT20628	18/05/2023	All Decor	1/8 Lot 18 Regan Street supply & install remove old carpet with	24986.50	
			new flooring and replace 1 blind. Masonic Lodge, supply & install		
			vinyl planks, verslux sheeting installed over timber subfloor to		
			install new vinyl flooring. Supply Verona rug insert.		
EFT20629	18/05/2023	All Stamps	Document Registered Stamp	136.79	
EFT20630	18/05/2023	Auris Exploration Pty Ltd	Rates refund for assessment A7756 E52/3291	327.00	
EFT20631	18/05/2023	Auski Motel Bar & Bistro	Accommodation Alldecor Jay Hicks & John Cairns 2/05/23 to 5/05/23	624.00	
EFT20632	18/05/2023	Australian Local Government Association	Registration Fees NGA Conference	1295.00	
EFT20633	18/05/2023	Australian Taxation Office	BAS April 2023	86292.00	
EFT20634	18/05/2023	Austwide Mining Title Management	Rates refund for assessment A8669 P52/1643	132.80	
EFT20635	18/05/2023	Breeze Connect Pty Ltd	Subscription Charges for Trunk ID 62205	88.26	
EFT20636	18/05/2023	Brendan Hall Carpentry Pty. Ltd.	28 Connaughton Supply & Install New Kitchen Cupboards Repairs	27665.00	
			to Bath area. Lot 113 Darlot St, remove & dispose of old wall		
			cladding, leaves & rubbish from under property to make room for		
			restumping.		
EFT20637	18/05/2023	Bulldog Contracting	Repairs to damaged culvert	6050.00	
EFT20638	18/05/2023	Bunnings Group Limited	Retic fittings for 4/8 Regan Street	99.40	
EFT20639		Child Support Agency	Payroll deductions	1085.84	
EFT20640	18/05/2023	Department Of Human Services Services Australia Centrepay	Centrepay fees 1/04/23 to 30/04/23	63.36	
EFT20641	18/05/2023	Elite Electrical Contracting	Install AC vent to new office area of CRC. Bore Boss, wire 240V.	1878.09	
			Lot 206 Hill St, check ceiling cassette AC unit		
EFT20642	18/05/2023	Enterprise Metals Limited	Rates refund for assessment A6216 E51/1168	1786.00	
EFT20643	18/05/2023	Frig Tech Services	Sports Complex Residence AC Service + Report 4 x Splits	520.00	
EFT20644	18/05/2023	Greenfield Technical Services	Job # J0983 Road Flood Damage Inspection and EPAR Funding	968.28	
			Submission.		
EFT20645	18/05/2023	Greenmount Resources Pty Ltd	Rates refund for assessment A7906 E52/3364	435.60	
EFT20646	18/05/2023	Harvey Norman Electrical Geraldton	2 x Dishwashers 4/6 Regan & 1/16 Regan	1300.00	
EFT20647	18/05/2023	It Vision Australia Pty Ltd	Mapping/GIS Interface implementation services	2594.08	
EFT20648	18/05/2023	_	Valuation Roll/Mining Tenements	11413.55	
EFT20649	18/05/2023	Malcolm Thompson Pumps	Parks & Gardens, Stalker water pump	3841.20	

Chq/EFT	Date	Name	Description	Amount	AIR BP
EFT20650	18/05/2023	Meekatharra Cleaning And Gardening	Cleaning of various Shire properties	4917.00	
EFT20651	18/05/2023	Meekatharra Corner Store	1DNQ862, supply 4 x 195R15 Tyres. 2 x 45kg gas bottle for Sports	1342.95	
			Complex. Depot, unleaded petrol.		
EFT20652	18/05/2023	Meekatharra Funeral Service	Bond refund chairs M Curley Funeral	200.00	
EFT20653	18/05/2023	Meekatharra GP Clinic (PSM Country Health Pty Ltd)	PEM Medical Assessment & PEM Drug Screen	196.02	
EFT20654	18/05/2023	Midwest Logistics	Various Batteries	2694.34	
EFT20655	18/05/2023	Midwest Sweeping Contractors	Street Sweeping Supply Machine #39	8538.75	
EFT20656	18/05/2023	Neuk Port AdHair	Monthly Management & Operating Fees Meekatharra Aerodrome May 2023	23527.50	
EFT20657	18/05/2023	Node1 Pty Ltd	Internet Charges various addresses	2185.00	
EFT20658	18/05/2023	Northampton Grader Hire	Grade Landor Rd. Flood damage repairs Youno Downs Rd. Flood	15262.50	
			damage repairs Hillview-Muchison Downs Rd. Clearing floodways Landor Rd. Grade Meekatharra Sandstone Rd.		
EFT20659	18/05/2023	Pacific Data Systems Australia Pty Ltd	Satellite rain guage monitoring system	990.00	
EFT20660		Peregrine Gold Ltd	Rates refund for assessment A8665 E52/3933	6449.08	
EFT20661		Perfect Computer Solutions Pty Ltd (PCS)	Download new Mapping Files Epson printer EA's laptop Set up PC for Finance Officer	680.00	
EFT20662	18/05/2023	Rema Tip Top Australia Pty Ltd	Tyre repair	742.64	
EFT20663	18/05/2023	RMH Mechanical Pty Ltd	1HPR408, replace battery cables x 4 to install battery isolator.	7665.58	
			1GST662, full service & inspection including drive line oils, change.		
			MK5123, full service & inspection. 1GIZ940, full service &		
			mechanical safety inspection. 1DNQ862, full service & mechanical		
			safety inspection. Hydraulic Excavator, travel to Moorarie gravel		
			pit, remove steel hydralic line, travel back to works depot &		
			repair. Travel to Moorarie & refit, test operation & travel home.		
EFT20664	18/05/2023	Royal Flying Doctor Service (RFDS) Western Operations	Donate Landing Fees Back to RFDS	10532.83	
EFT20665		Seek Limited	Advertising Senior Finance Officer	357.50	
EFT20666	18/05/2023	Shire Of Meekatharra	Payroll deductions	880.00	
EFT20667	18/05/2023	Telstra Limited	Telephone Landlines & Mobiles	1689.69	
EFT20668	18/05/2023	Toll Transport Pty Ltd	Freight WA Machinery, Airport Lighting, Machinery, Corsign,	662.42	
			Modern Motors, Transport Spares & Equipment		
EFT20669	18/05/2023	Totally Workwear Belmont (TWW)	Clothing for Cr Reece Anderson	165.52	
EFT20670	18/05/2023	Uniforms At Work	Staff Uniforms	2306.27	
EFT20671	18/05/2023	Western Communications	Repairs to PTZ at Sports Complex	4095.82	
EFT20672	18/05/2023	Westrac Equipment	MK5123 various parts. 1EWF073, parts.	2757.99	

Chq/EFT	Date	Name	Description	Amount	AIR BP
EFT20673	18/05/2023	Winc Australia Pty Ltd (Staples)	Invoice was short paid	38.20	
EFT20674	18/05/2023	YugungaNya Native Title Aboriginal Corporation	Bond Refund Hire of Sports Complex 04/05/2023	1008.00	
EFT20675	26/05/2023	Airport Lighting Specialists (Research Engineers)	Repo Projector PK Lens Protector Assy	3142.15	
EFT20676	26/05/2023	Anderson, Maurice	Cr Member Fees 20/05/23 Meeting	550.00	
EFT20677	26/05/2023	B & E Trenfield	Parks & gardens. Count out crocker April & May 23	14917.43	
EFT20678	26/05/2023	Barkley Day	Cr Member Fees Meeting 20/05/2023	1213.36	
EFT20679	26/05/2023	Batavia Furniture & Bedding (Comfort Style)	Furnishing for Unit 1/16 Regan St	7886.00	
EFT20680	26/05/2023	Brendan Hall Carpentry Pty. Ltd.	Repairs to Bakery doors & roller door Lloyds	891.00	
EFT20681	26/05/2023	Child Support Agency	Payroll deductions	1085.84	
EFT20682	26/05/2023	Clare, Svenja	Reimbursements various expenses	1185.79	
EFT20683	26/05/2023	Commercial Hotel	Council meeting meals and accommodation	565.00	
EFT20684	26/05/2023	Day Pastoral Co.	Flood damage works to Ethel River on Tangadee Road.	7480.00	
EFT20685	26/05/2023	Department Of Fire & Emergency Services (DFES)	2022/23 ESL Quarter 4	8180.10	
EFT20686	26/05/2023	Gladiator Resources Ltd	Rates refund for assessment A7553 E52/3104	154.80	
EFT20687	26/05/2023	Grants Empire	Development of Growing Regions Program (R1) Expression of	528.00	
			Interest Grant application Payment 1 of 2		
EFT20688	26/05/2023	Great Northern Rural Services (CRT)	2 x PVC flanges with gaskets for Oval tank	105.99	
EFT20689	26/05/2023	Greenfield Technical Services	Services for High St & Savage St widening & realignment upgrade	4246.00	
EFT20690	26/05/2023	Harvey James Nichols	Cr Member Fees 20/05/2023	700.00	
EFT20691	26/05/2023	Herseys Safety Pty Ltd	PPE and miscellaneous goods	2952.73	
EFT20692	26/05/2023	Infinity Skate	2 x Skateboard Sessions April Schood Break	750.00	
EFT20693	26/05/2023	Judith Christine Holden	Cr Meeting Fees 20/05/2023	550.00	
EFT20694	26/05/2023	Kleenheat Gas	Gas cylinder rental Equipment Service Charge Airport Residence	93.50	
EFT20695	26/05/2023	Mark Smith	Cr Member Fees Meeting 20/05/2023	550.00	
EFT20696	26/05/2023	Matthew Hall	Cr Member Fees 2005/23	975.74	
EFT20697	26/05/2023	Meekatharra Cleaning And Gardening	Cleaning Services 8/5/23 21/5/23	10312.50	
EFT20698	26/05/2023	Meekatharra Gp Clinic (Psm Country Health Pty Ltd)	PEM Instant Drug Screen	66.00	
EFT20699	26/05/2023	Mitchell & Brown	Furnishing of 1/16 Regan St	2829.00	
EFT20700	26/05/2023	Modern Motor Trimmers & Upholsterers & Isri Seats Perth	1HTP833, seat covers 2022 Mazda BT50 Single Cab Charcoal Canvas	319.00	
EFT20701	26/05/2023	Murchison Rubbish Services	Rubbish Services 29/04/23 to 28/05/23	22635.45	
EFT20702	26/05/2023	Ocean Centre Hotel	Accommodation and meals for Larra Juab Check in 4/05/23, check out 6/05/23.	398.00	
EFT20703	26/05/2023	Perfect Computer Solutions Pty Ltd (PCS)	Support Various Systems in Office	297.50	

Chq/EFT	Date	Name	Description	Amount	AIR BP
EFT20704	26/05/2023	Raw Creative	Concept Design and Artwork Brochure Map Artwork DL Booklets	3780.00	
EFT20705	26/05/2023	Raylene Elizabeth Green	Rates refund for assessment A250	2500.00	
EFT20706	26/05/2023	Refuel Australia (Geraldton Fuel Company)	Fuel purchased April 23	2414.60	
EFT20707	26/05/2023	RMH Mechanical Pty Ltd	IR506, Inspected, found multiple air leaks with emergency braking	4009.50	
			air system. Weld in ball rack block, wld hinge to trailer, fit up		
			teflon skid plate & separate dolly. Fit new wiper arms, repair		
			windscreen washer system & repair electric windows. Fit new		
			bonnet hold down clamps & rubber guide mounts. Repair various		
			air leaks with new lines & brass fittings. Fully grease suspension &		
			drive lines. 1EZK173, Grease up head trailer, hook up road train		
			trailers. Bore Boss, Organise HV wiring repairs, test & load pump		
			assembly. IR5412, Change emergency brake release air valve,		
			grease tipper body & axle including s cam tubes & slack adjuster.		
			IR5411, Fully grease trailers & carry out repairs & strengthen		
			cracks in tipper bod. G11993, grease dolly.		
EFT20708		Shire Of Meekatharra	Payroll deductions	880.00	
EFT20709		Stephen Michael Foundation	AFL Curtain Raiser Participant Accommodation	900.79	
EFT20710		The Trustee For The Hyde Family Trust	Cemetery, machine lowering strap green reinforced 30FT	964.44	
EFT20711		Truck Centre Western Australia	1GME564, Level Sensor	207.90	
EFT20712	26/05/2023 Veterans Legion of Australia		Anzac Day Wreath	120.00	
EFT20713		Wespray on Paving Pty Ltd	Median Strip surface treatment works as per quote QU0207	38559.21	
EFT20714		Westrac Equipment	MK5123, various parts	4028.23	
EFT20715	26/05/2023	Wintersun Hotel-Motel Geraldton	Accommodation D Humphries & T Webb 17/05/23 to 19/05/23	794.70	
EET20746	25/05/2022	v		2040.60	
EFT20716		Youth Focus Limited	Refund overpaid lease previously credited	3810.60	
EFT20717		Airport Apartments By Vetroblu	Accommodation for Danny Humphries 5/05/23	175.00	
EFT20718		Aragon Resources Pty Ltd	Rates refund for assessment A8045 E52/3596	480.00	
EFT20719	31/05/2023	Areasafe Products Pty Ltd	5x stainless steel single hitch Bike Rails inground for Main Street	1765.50	
FFT20722	24 /05 /2022	Description of Association Description (Paris Communication Communicatio	incl Freight	44744	
EFT20720		Broadcast Australia Pty Ltd (Bai Communications)	Power recovery 6FMS 15/02/23 to 18/04/23	417.14	
EFT20721	31/05/2023	Bunnings Group Limited	Materials for Wall Mural at Youth Focus Building as part of RAC	1517.86	
FFT20722	24 /05 /2022	Coning Control	funded 'Streetscape Art Project'. Various items.	4045.00	
EFT20722		Canine Control	Ranger Services 8/05/23 & 9/05/23	4015.00	
EFT20723	31/05/2023	City Discount Tyres Midland	1HNR594, Supply and fit 4x new Radar Renegade tyres to Ford	1250.00	

Chq/EFT	Date	Name	Description	Amount	AIR BP
EFT20724	31/05/2023	Clare, Svenja	Refund for 3 x Solar Fairy Lights for Streetscape Art Project Launch	59.95	
			Event as per RAC agreement.		
EFT20725	31/05/2023	Dynapumps	P24, Part #799901 Termination kit	470.80	
EFT20726	31/05/2023	Deanne Young	Council resolve to donate \$1000.00 to Markus Simpson to attend	1000.00	
			the Down Under Winter Classic National Baseball Tournament on		
			the Gold Coast.		
EFT20727	31/05/2023	Finishing WA (Pritchard Bookbinders)	1 x Rate Book to be bound (21/22) Mustard colour book with	137.50	
			black writing on spine and cover		
EFT20728	31/05/2023	GPC Asia Pacific, T/As Napa Parts	MXS10 CTEK Battery Charger 12V 10 Amp	612.48	
EFT20729	31/05/2023	Greenfield Technical Services	Road damage photo pick up after flood event in Mid	58436.00	
			West/Gascoyne area March/April 2023 Prepare preliminary		
			notification to DFES of the event to include the Shire on the AGRN		
			notification. Physical damage inspection Collection of visual		
			photographic records of flood damage Preparation of an EPAR		
			funding submission and submission to DFES including responses		
			to queries etc		
EFT20730	31/05/2023	Herseys Safety Pty Ltd	Various Shire uniforms with embroidery and protective boots per	10784.18	
	, ,	, ,	quote QU0342 dated 28/3/23		
EFT20731	31/05/2023	Landgate	Title Search Rural UV General Revaluation 2022/23	1383.80	
EFT20732	31/05/2023	Origen Legal	Title search Lot 33 Murchison Downs Rd. Various queries. Final	1232.00	
			review of lease & incorporating all proposed & agreed		
			amendments, finalising & producing final execution copy of lease.		
EFT20733	31/05/2023	Raelene Hall	10 x 'Bush Woman Goes to Town' books by Raelene Hall for resale	275.00	
EFT20734	31/05/2023	Toll Transport Pty Ltd	Freight Hersey's Safety, Westrac Equipment, Perfect Computer	2177.64	
			Solutions, Hersey's Safety, Sydney Tools, Alemlube, Transport		
			Spares & Equipment, Western Tyre Force, Abco, Paramount,		
			Digga West, T-Quip & Great Northern Rural		
EFT20735	31/05/2023	Truck Centre Western Australia	1DCC879, AU2 5306CC110 shock absorber	418.13	
EFT20736	31/05/2023	WA Machinery Brokers	Airport, BFM2000 Barrett Flail Mower 2000 Mm Hydraulic Side Shi	5080.00	
EFT20737	31/05/2023	Winc Australia Pty Ltd (Staples)	86515664 Brother Tze231 Labelling Tape	536.13	
25888	01/05/2023	Water Corporation	Water Charges 351 Main St, 6/02/23 to 11/04/23	307.04	
25889	23/05/2023	Pivotel Satellite Pty Ltd Global Star	Satellite phone fees	427.78	
25890	26/05/2023	Water Corporation	Water Charges, Shire properties 7/02/23 to 11/04/23	1600.05	

Chq/EFT	Date	Name	Description	Amount	AIR BP
25891	30/05/2023	Water Corporation	Water charges Campbell Rd Lot Airport	170.62	
DD14441.1	08/05/2023	Horizon Power	Electricity Charges 15/02/23 to 18/04/23 Shire properties	40218.69	
DD14447.1	10/05/2023	Aware Super Accumulation	Payroll deductions	8106.00	
DD14447.2	10/05/2023	Amp Superannuation	Superannuation contributions	240.25	
DD14447.3	10/05/2023	Australian Super	Payroll deductions	2778.50	
DD14447.4	10/05/2023	Australian Ethical Super	Superannuation contributions	906.72	
DD14447.5	10/05/2023	Telstra Superannuation Scheme	Superannuation contributions	742.35	
DD14447.6	10/05/2023	Retail Employees Superannuation Trust (REST)	Superannuation contributions	1712.69	
DD14447.7	10/05/2023	Netwealth Superannuation	Superannuation contributions	806.20	
DD14447.8	10/05/2023	Hostplus	Superannuation contributions	755.00	
DD14447.9	10/05/2023	AMP Superleader Super Directions Fund	Superannuation contributions	20.21	
DD14459.1	18/05/2023	Horizon Power	Electricity charges 1/04/23 to 30/04/23 Shire properties	7916.30	
DD14466.1	22/05/2023	BP Oil (Air BP)	Mar/Apri 23 AVGAS Remittances due 21/04/23		37853.23
DD14471.1	24/05/2023	Aware Super Accumulation	Payroll deductions	7770.04	
DD14471.2	24/05/2023	AMP Superannuation	Superannuation contributions	231.14	
DD14471.3	24/05/2023	Unisuper	Superannuation contributions	57.91	
DD14471.4	24/05/2023	Australian Super	Payroll deductions	2711.26	
DD14471.5	24/05/2023	Australian Ethical Super	Superannuation contributions	946.15	
DD14471.6	24/05/2023	Telstra Superannuation Scheme	Superannuation contributions	525.17	
DD14471.7	24/05/2023	Retail Employees Superannuation Trust (Rest)	Superannuation contributions	1773.96	
DD14471.8	24/05/2023	Netwealth Superannuation	Superannuation contributions	1754.80	
DD14471.9	24/05/2023	Hostplus	Superannuation contributions	961.16	
DD14472.1	24/05/2023	Westpac Credit Card	North Metropolitan TAFE Community Development Short Course	3252.35	
			CDSM Svenja Clare		
DD14474.1	25/05/2023	BP Oil (Air BP)	Apr/May 23 AVGAS purchases due 21/05/23		857.48
DD14447.10	10/05/2023	Colonial First State	Superannuation contributions	388.98	
DD14471.10	24/05/2023	AMP Superleader Super Directions Fund	Superannuation contributions	31.24	
DD14471.11	24/05/2023	Colonial First State	Superannuation contributions	408.42	

Total \$ 1,068,931.82 \$ 38,710.71

This schedule of accounts paid under delegated authority covers: \$ 1,107,642.53

TOTALLING \$1,107,642.23 and was submitted to each member of Council on Saturday 24th June 2023

KELVIN MATTHEWS
CHIEF EXECUTIVE OFFICER

9.3 ADMINISTRATION

9.3.1 APPLICATIONS FOR MINING TENEMENT, EXPLORATION, PROSPECTING AND MISCELLANEOUS LICENCES - VARIOUS

Applicant: Nil

File Ref: EM.NO.001

Disclosure of Interest: Nil

Date of Report: 14 June 2023 **Author:** Kelvin Matthews

Chief Executive Officer Signature of Author

Senior Officer: Kelvin Matthews

Chief Executive Officer Signature Senior Officer

Summary/Matter for Consideration:

Council to consider comments and approval in regard to the requests from Hetherington Exploration & Mining Title Services on behalf of Norwest Minerals Ltd and Tenement Solutions on behalf of Australian Vanadium Limited as listed in Comments below.

Attachments:

Copies of Application listed as follows:

- 1. Mining Tenement Application for Mining Lease 52/1085 and Tengraph Map from Hetherington Exploration & Mining Title Services on behalf of Norwest Minerals Ltd situated on Peak Hill.
- 2. Miscellaneous Licence application 51/130 and Tengraph Map from Tenement Solutions on behalf of Australian Vanadium Limited
- 3. Miscellaneous Licence application 51/131 and Tengraph Map from Tenement Solutions on behalf of Australian Vanadium Limited

Background:

Council will be aware that due to the constant volume of requests being received, the CEO has compiled all such requests into one agenda item report for Councils consideration and approval.

The applications listed above are situated as follows:

- 1. Mining Tenement Application for Mining Lease 52/1085 and Tengraph Map from Hetherington Exploration & Mining Title Services on behalf of Norwest Minerals Ltd situated on Peak Hill.
- 2. Miscellaneous Licence application 51/130 and Tengraph Map from Tenement Solutions on behalf of Australian Vanadium Limited ..
- 3. Miscellaneous Licence application 51/131 and Tengraph Map from Tenement Solutions on behalf of Australian Vanadium Limited situated

Comment:

Council is requested to consider the Mining Tenement Miscellaneous and/or Exploration licences applications and Tengraph maps as listed above and appended individually to this report for approval.

Consultation:

- Hetherington Exploration & Mining Title Services by correspondence.
- Tenement Solutions by correspondence.

Statutory Environment:

Sections 23 to 26 of the Mining Act 1978.

Policy Implications:

Nil

Budget/Financial Implications:

Nil

Strategic Implications:

Nil

Voting Requirements:

Simple Majority

Officers Recommendation / Council Resolution:

Moved:

Seconded:

That Council approve the following Applications from:

- 1. Mining Tenement Application for Mining Lease 52/1085 and Tengraph Map from Hetherington Exploration & Mining Title Services on behalf of Norwest Minerals Ltd situated on Peak Hill.
- 2. Miscellaneous Licence application 51/130 and Tengraph Map from Tenement Solutions on behalf of Australian Vanadium Limited
- 3. Miscellaneous Licence application 51/131 and Tengraph Map from Tenement Solutions on behalf of Australian Vanadium Limited.

CARRIED / LOST



SHIRE OF MEEKATHARRA

File No: EM . NO . 001

2.3 MAY 2023

Officer: CEO + EA

Delegated To: June 15

18 May 2023

Via Registered Post: RPP44 63800 09400 46338 12609

Kelvin Matthews (Chief Executive Officer) Shire of Meekatharra PO Box 129. Meekatharra, WA 6642

Dear Kelvin,

Application for Mining Lease 52/1085

Hetherington Exploration & Mining Title Services acts on behalf of Norwest Minerals Limited regarding the above Application.

The application for M52/1085 falls within the boundaries of the Shire of Meekatharra.

In accordance with the Mining Regulations, please find enclosed a copy of M52/1085 and a map showing the areas applied for.

If you have any queries in relation to this matter, please do not hesitate to contact this office on perth@hemts.com.au or 08 92289977.

Yours faithfully

Anna Fraser Consultant

Hetherington Exploration & Mining Title Services

Perth Office

APPLICATION AND MAP **ENC**

SYDNEY

Level 9, Suite 901, 15 Castlereagh Street Sydney NSW 2000 T: 02 9967 4844

F: 02 9967 4614

Level 19, Suite 4, 44 St Georges Terrace Perth WA 6000 T: 08 9228 9977

PERTH

F: 08 9328 3710 E: sy Agenda for Ordinary Council Meeting to be held on Saturday 24 June 2023 BRISBANE

PO Box 49. Spring Hill LPO Spring Hill QLD 4004 T: 07 3236 1768

F: 07 3236 1758

E: brisbaneehemts.cdPage 56 of 70

Form 21

WESTERN AUSTRALIA

Mining Act 1978

(Secs. 41, 58, 70C, 74, 86, 91, Reg. 64)

APPLICATION FOR MINING TENEMENT

(a) Type of tenement No. M 52/1085 (a) Mining Lease Time & Date marked out (where applicable) (c) PEAK HILL (b) 30/04/2023 11:40:00 Mineral Field (f) Shares For each applicant: (d) and (e) Full Name and 100 NORWEST MINERALS LIMITED (ACN: 622 979 275) ACN/ABN C/- HETHERINGTON EXPLORATION & MINING TITLE SERVICES PTY LTD, SUITE 404, GROUND Address FLOOR, 50 ST GEORGES TERRACE, PERTH, WA, 6000 No. of shares (f) Total No. of shares (q) (g) Total 100 **DESCRIPTION OF** Bulgera (h) **GROUND APPLIED** Datum is situated at GDA94, Zone 50 at coordinates 7221015.748 N 784072.287 E (i) FOR: From datum to 7220909.511 N 789117.68 E (j) (For Exploration Then to 7219062.519 N 789078.434 E Licences see Note 1. For Then to 7219098.157 N 787396.85 E other Licences see Note Then to 7217251.179 N 787357.809 E 2. For all Licences see Then to 7217353.742 N 782465.476 E Note 3.) Then to 7217623.787 N 782843.257 E Then to 7217617.341 N 783155.096 E Locality (h) Then to 7218351.374 N 782516.789 E Datum Peg Then to 7218392.621 N 782567.27 E Boundaries Then to 7218690.482 N 782341.533 E Then to 7222897.664 N 782428.827 E Then to 7222862.685 N 784110.822 E Then back to datum

(I) Signature of applicant or agent(if agent state full name and address)

(k) Area (ha or km²)

(I)Julia Catalano

(k) 2,435.40000 HA

C/- HETHERINGTON EXPLORATION & MINING TITLE SERVICES PTY LTD, LEVEL 19, SUITE 4, 44 ST GEORGES TERRACE, PERTH, WA, 6000

The application is a Conversion of E 52/3316 and E 52/3276.

Date: 09/05/2023

OFFICIAL USE

A NOTICE OF OBJECTION may be lodged at any mining registrar's office on or before the 13th day of June 2023 (See Note 4).

Where an objection to this application is lodged the hearing will take place on a date to be set.

Received at 15:06:52 on 9 May 2023 with fees of

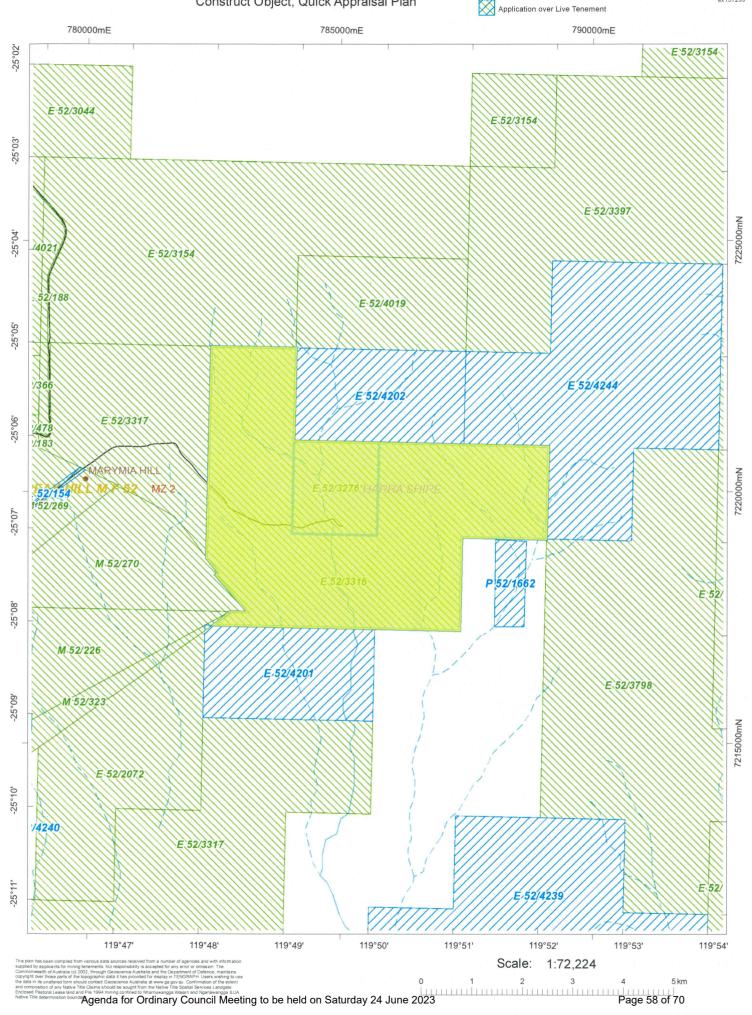
Application \$608.00 Rent \$58,464.00

TOTAL \$59,072.00

Receipt No: 33464009140

Mining Registrar

Construct Object, Quick Appraisal Plan



Orema Pty Ltd atf The Orema Trust trading as Tenement Solutions

ABN 97 309 364 694

30 May 2023

Shire of Meekatharra

Attn: Chief Executive Officer, Kelvin Matthews

PO Box 129

Meekatharra WA 6642

	E: cameron@tsolutions.com.au
SHIRE OF MEEKATHARRA	
File No:	
7 MAY 2023	
Officer:	
Action Req'd:	
Delegated To:	

Via Registered Post AP# RPP44 63800 09400 37950 99606

PO Box 2069

T: 0407 813 512

Claremont North WA 6010

Dear Kelvin Matthews,

Re: Notification of Application for Miscellaneous Licence 51/130

Tenement Solutions acts as authorised agent for Australian Vanadium Limited (A.C.N. 116 221 740) "AVL".

AVL applied for Miscellaneous Licence 51/130 on 18 May 2023.

The abovementioned application encroaches upon the Shire of Meekatharra.

On behalf of my client and in accordance with the Mining Act 1978 (WA), please find enclosed a copy of the Form 21 application together with a map identifying the ground applied for Miscellaneous Licence 51/130.

If you have any queries, please contact myself on 0407 813 512 or via email at cameron@tsolutions.com.au.

Yours sincerely,

Cameron Hardie

Tenement Manager

Online Lodgement - Submission: 18/05/2023 15:23:46; Receipt: 18/05/2023 15:23:46

Form 21

WESTERN AUSTRALIA

Mining Act 1978

(Secs. 41, 58, 70C, 74, 86, 91, Reg. 64)

APPLICATION FOR MINING TENEMENT

(a) Type of tenement (b) Time & Date	(a) Miscellaneous Licence	No. L 51/130		
marked out (where applicable) (c) Mineral Field	(b) a.m./p.m. / /	(c) MURCHI	SON	
For each applicant: (d) Full Name and	(d) and (e) AUSTRALIAN VANADIUM LIMITED (ACN: 116 221 7-C/- TENEMENT SOLUTIONS, PO BOX 2069, CLARE (h) AVP - Camp (i) Datum Post located at GDA94 co-ordinates, Zone (j) thence to Zone 50, 664859.593mE and 7012616. thence to Zone 50, 664857.067mE and 7012428. thence to Zone 50, 665066.136mE and 7012425. thence to Zone 50, 665057.257mE and 7011111. thence to Zone 50, 665141.652mE and 7011110. thence to Zone 50, 665171.794mE and 7011110. thence to Zone 50, 665171.794mE and 7011110. thence to Zone 50, 665299.288mE and 7011110. thence to Zone 50, 665299.288mE and 7010605. thence to Zone 50, 664361.858mE and 7010605. thence to Zone 50, 664361.858mE and 7010505. thence to Zone 50, 66390.042mE and 7009049. thence to Zone 50, 663971.688mE and 7009049. thence to Zone 50, 663971.522mE and 7010073. thence to Zone 50, 663972.522mE and 7010456. thence to Zone 50, 663881.018mE and 7010445. thence to Zone 50, 663881.018mE and 7010445. thence to Zone 50, 663881.018mE and 7010468. thence to Zone 50, 663881.018mE and 7010468. thence to Zone 50, 663887.950mE and 7010683. thence to Zone 50, 663887.950mE and 7010792. thence to Zone 50, 663880.790mE and 7010837. thence to Zone 50, 663766.841mE and 7010944. thence back to datum Purposes: a drainage channel , a meteorological static generation and transmission facility , a power line , a respective process.	e 50, 663720.239 .447mN .604mN .770mN .954mN .843mN .445mN .891mN .078mN .183mN .833mN .890mN .039mN .495mN .039mN .495mN .243mN .243mN .220mN .250mN .200mN .250mN	ecommodation facility , a pipeline	(f) Shares 100 (g) Total 100
(k) Area (ha or km²)	(k) 371.26760 HA			
(I) Signature of applicant or agent(if agent state full name and address)	(I)Cameron Hardie PO BOX 2069, CLAREMONT NORTH, W 6010	Date: 18/0 /A,	05/2023	

OFFICIAL USE

A NOTICE OF OBJECTION may be lodged at any mining registrar's office on or before the 22nd day of June 2023 (See Note 4).

Where an objection to this application is lodged the hearing will take place on a date to be set.

Received at 15:23:46 on 18 May 2023 with fees of Application \$608.00 Rent \$8,184.00 TOTAL \$8,792.00 Receipt No: 33707323943

Mining Registrar

Online Lodgement - Submission: 18/05/2023 15:23:46; Receipt: 18/05/2023 15:23:46

NOTES

Note 1: EXPLORATION LICENCE

- (i) Attachments 1 and 2 form part of every application for an exploration licence and must be lodged with this form in lieu of (h), (i), (j) and (k) above.
- (ii) An application for an Exploration Licence shall be accompanied by a statement specifying method of exploration, details of the proposed work programme, estimated cost of exploration and technical and financial ability of the applicant(s).

Note 2: PROSPECTING/MISCELLANEOUS LICENCE AND MINING/GENERAL PURPOSE LEASE

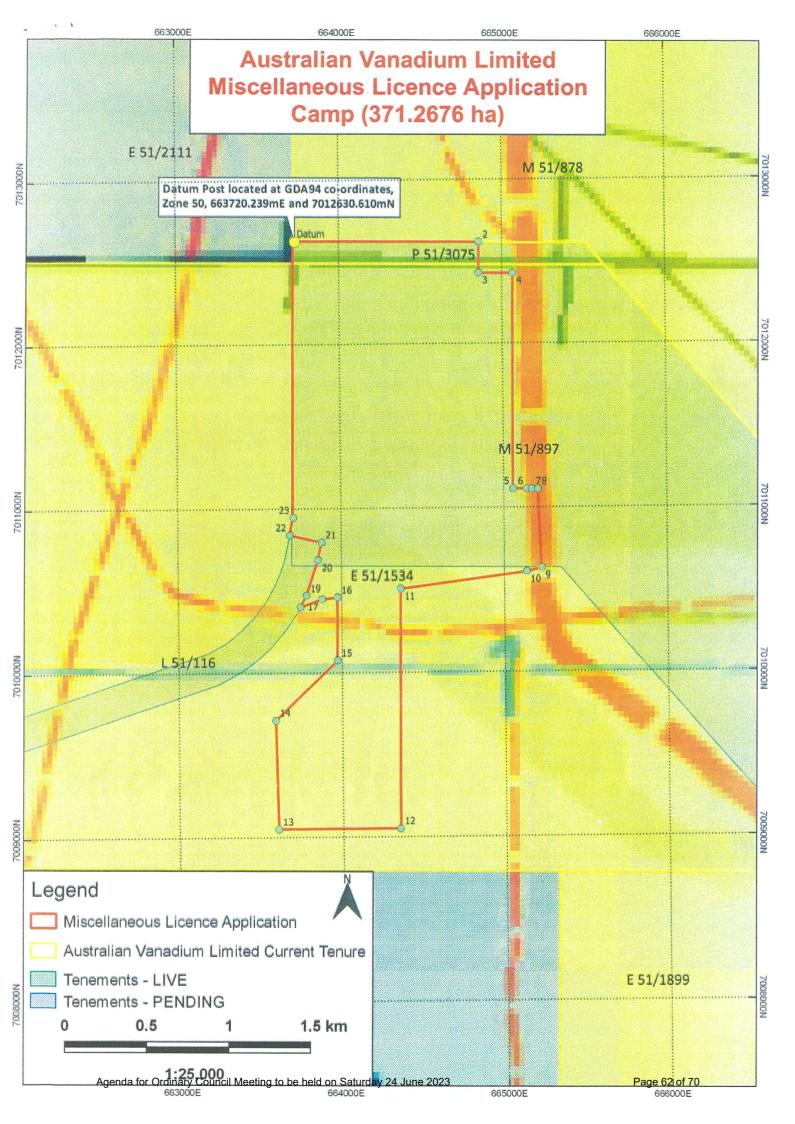
(i) This application form shall be accompanied by a map on which are clearly delineated the boundaries of the area applied for.

Note 3: GROUND AVAILABILITY

- (i) The onus is on the applicant to ensure that ground is available to be marked out and/or applied for.
- (ii) The following action should be taken to ascertain ground availability:
 (a) public plan search; (b) register search; (c) ground inspection.

Note 4: ALL APPLICATIONS OVER PRIVATE LAND

The period for lodgement of an objection is within 21 days of service of this notice, or the date noted above for lodging objections, whichever is the longer period.



Orema Pty Ltd atf The Orema Trust trading as Tenement Solutions

ABN 97 309 364 694

30 May 2023

Shire of Meekatharra

Attn: Chief Executive Officer, Kelvin Matthews

PO Box 129

Meekatharra WA 6642

SHIRE OF MEEKATHARRA
File No:
7 MAY 2023
Officer:
Action Req'd:
Delegated To:

Via Registered Post AP# RPP44 63800 09400 49442 94606

PO Box 2069

T: 0407 813 512

Claremont North WA 6010

E: cameron@tsolutions.com.au

Dear Kelvin Matthews,

Re: Notification of Application for Miscellaneous Licence 51/131

Tenement Solutions acts as authorised agent for Australian Vanadium Limited (A.C.N. 116 221 740) "AVL".

AVL applied for Miscellaneous Licence 51/131 on 19 May 2023.

The abovementioned application encroaches upon the Shire of Meekatharra.

On behalf of my client and in accordance with the Mining Act 1978 (WA), please find enclosed a copy of the Form 21 application together with a map identifying the ground applied for Miscellaneous Licence 51/131.

If you have any queries, please contact myself on 0407 813 512 or via email at cameron@tsolutions.com.au.

Yours sincerely.

Cameron Hardie

Tenement Manager

Online Lodgement - Submission: 19/05/2023 14:30:41; Receipt: 19/05/2023 14:30:41

Form 21

WESTERN AUSTRALIA

Mining Act 1978

(Secs. 41, 58, 70C, 74, 86, 91, Reg. 64)

APPLICATION FOR MINING TENEMENT

(a) Type of tenement(b) Time & Date marked out (where applicable)(c) Mineral Field		(a) Miscellaneous Licence				No. L 51/131			
		(b)	a.m./p.n	1.	/ /		(c) MURCHIS	SON	
ACN/A (e) Addre	ame and ABN		LÍAN VANAI			(ACN: 116 221 74 OX 2069, CLARE		WA, 6010	(f) Shares 100
` '	No. of shares								(g) Total 100
other Licen	ation ee Note 1. For ices see Note icences see by i Peg aries	(i) Datu (j) then then then then then then then then	ice to Zone 5	ed at 6 0, 6582 0, 6473 0, 6356 0, 6359 0, 6390 0, 6390 0, 6474 0, 6583 0, 6604 atum	289.169n 394.695n 384.948n 378.562n 308.363n 304.644n 485.403n 342.584n 437.428n	o-ordinates, Zone mE and 7014410. mE and 7017685. mE and 7022450. mE and 7022940. mE and 7021800. mE and 7021385. mE and 70117936. mE and 7014661. mE and 7014640.	365mN 192mN 294mN 364mN 172mN 642mN 572mN 081mN 131mN	mE and 7014383.580mN	
(k) Area (2		92640 HA						
state f		` '	eron Hardie OX 2069,		EMON	IT NORTH, W	Date: 19/0 \ ,	05/2023	

OFFICIAL USE

A NOTICE OF OBJECTION may be lodged at any mining registrar's office on or before the 23rd day of June 2023 (See Note 4).

Where an objection to this application is lodged the hearing will take place on a date to be set.

 Received at
 14:30:41
 on
 19 May
 2023
 with fees of

 Application
 \$608.00

 Rent
 \$17,424.00

 TOTAL
 \$18,032.00

 Receipt No:
 33733321330

Mining Registrar

NOTES

Note 1: EXPLORATION LICENCE

- (i) Attachments 1 and 2 form part of every application for an exploration licence and must be lodged with this form in lieu of (h), (j) and (k) above.
- (ii) An application for an Exploration Licence shall be accompanied by a statement specifying method of exploration, details of the proposed work programme, estimated cost of exploration and technical and financial ability of the applicant(s).

Note 2: PROSPECTING/MISCELLANEOUS LICENCE AND MINING/GENERAL PURPOSE LEASE

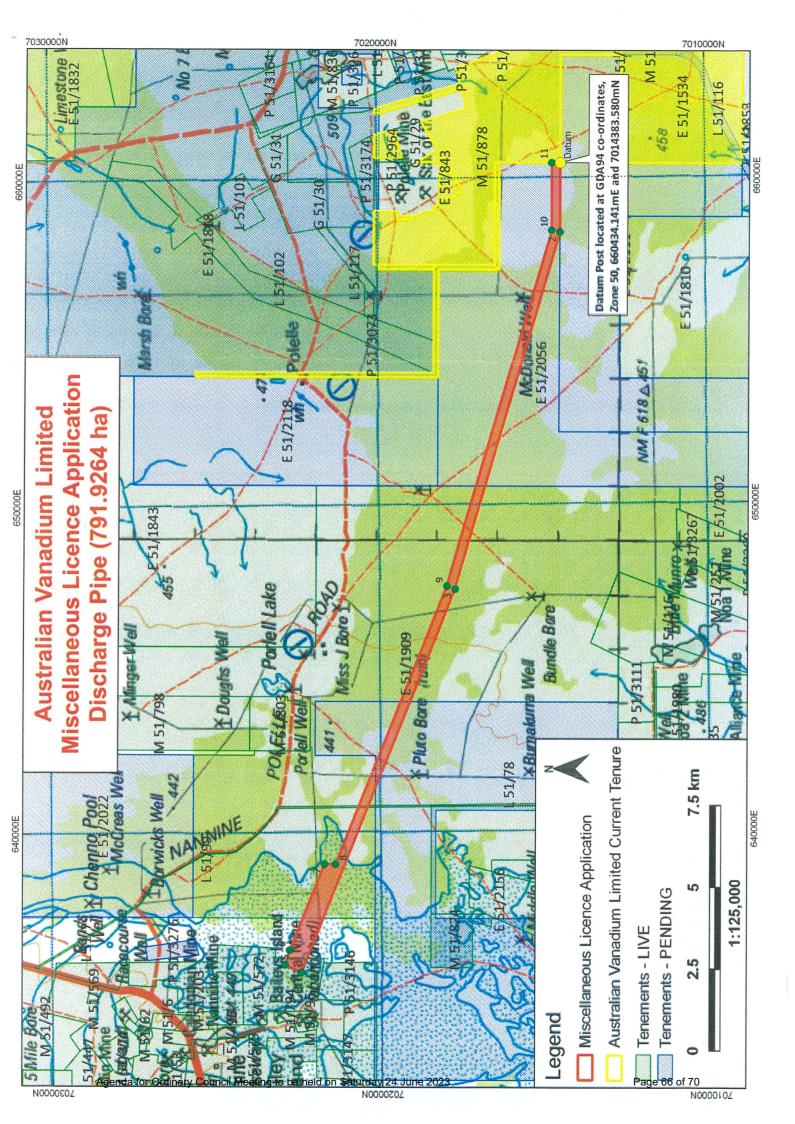
(i) This application form shall be accompanied by a map on which are clearly delineated the boundaries of the area applied for.

Note 3: GROUND AVAILABILITY

- (i) The onus is on the applicant to ensure that ground is available to be marked out and/or applied for.
- (ii) The following action should be taken to ascertain ground availability:
 - (a) public plan search; (b) register search; (c) ground inspection.

Note 4: ALL APPLICATIONS OVER PRIVATE LAND

The period for lodgement of an objection is within 21 days of service of this notice, or the date noted above for lodging objections, whichever is the longer period.



9.4 COMMUNITY DEVELOPMENT

Nil

9.5 HEALTH BUILDING AND TOWN PLANNING

Nil

9.6 WORKS AND SERVICE

Nil

10. MOTIONS OF WHICH PREVIOUS NOTICE HAS BEEN GIVEN

Nil

11. NEW BUSINESS OF AN URGENT NATURE – INTRODUCED BY RESOLUTION OF THE MEETING

Nil

12. ELECTED MEMBERS MOTIONS OF WHICH PREVIOUS NOTICE HAS BEEN GIVEN

Nil

13. CONFIDENTIAL ITEMS

Officer Recommendation / Council Resolution:

Moved: Seconded:

That the meeting be closed to member of the public to allow Council to discuss item 13.1 and 13.2 which concern matters of a confidential nature.

CONFIDENTIAL ITEM

Deals with information concerning a matter affecting an employee or employees, Local Government Act 1995 section 5.23 (2)(a)

13.1 REVISED ORGANISATIONAL STRUCTURE

Applicant: N/A

File Ref: CM.ET.001

Disclosure of Interest: Nil

Date of Report: 2 June 2023

Author: Kelvin Matthews

Chief Executive Officer Signature of Author

Senior Officer: Kelvin Matthews

Chief Executive Officer Signature Senior Officer

MR____

CONFIDENTIAL ITEM

Deals with a contract entered into, or which may be entered into by the local government. Local Government Act 1995 Sections 5.23 (2) (c)

13.2 AWARD OF RFT 2022/23-6 LIONS PARK DEVELOPMENT TENDER

Applicant: N/A

File Ref: CM.TE.011

Disclosure of Interest: Nil

Date of Report: 7 June 2023 **Author:** Svenja Clare

Community Development and

Services Manager Signature of Author

Senior Officer: Kelvin Matthews

Chief Executive Officer Signature Senior Officer

Sase

M

Officer Recon	nmendation / Council Resolution:
Moved:	
Seconded:	

That the meeting be opened to the public.

14. CLOSURE OF MEETING